



E-terra*Market*

ENTSO-E Capacity Auction

Electronic Capacity Allocation Tool – eCAT JAO Participant User's Guide

Product Release January 2016

e-terraMarket ENTSO-E - eCAT - Capacity Auction September 2015





Copyright © 2015 GE. All Rights Reserved.

GE proprietary information.



Contents

1. About This Guide	5
1.1 What This Guide Covers	5
1.2 Who Should Read This Guide	
1.3 How This Guide is Organized	
1.4 CONVENTIONS	
2 Introduction to a targe Market ENTRA E Conceity Austicn	•
2. Introduction to e-terra <i>Market ENTSO-E Capacity Auction</i>	ð
2.1 System Overview	8
2.2 What Users Should Know	9
2.2.1 Terms & Concepts	9
2.2.2 About Inputs	
2.2.3 About Data outputs	10
2.2.4 About Capacity Auction	11
3. System Features	11
5. System realures	. 14
3.1 A LOOK AT THE GUI	
3.1.1 Main Screen	14
3.2 SCREEN LAYOUT	
3.3 MENU HIERARCHY	-
3.4 NAVIGATING WITH THE GUI	
3.4.1 Logging In and Out	17
3.4.2 Controlling Frames, Tabs, Menus, and Calendars	
3.4.2.1 Frames	
3.4.2.2 Tabs	
3.4.2.3 Drop-down Menus	
3.4.2.4 Pull-Down Menus	
3.4.2.5 Calendar Controls.	
3.4.3 Working with Display Records and Other Text-Labeled Items	
3.4.4.1 Sort Rows	
3.4.4.2 Filter Rows	
3.4.5 Changing the Password	
4. Participant Tasks	. 25
4.1 FILE MANAGEMENT	
4.1.1 File Upload	
4.1.2 File Download	
4.2 AUCTION MANAGEMENT	
4.2.1 Auction identification	
4.2.2 Auction Parameters	
4.2.3 Bidding Parameters	
4.2.4 Auction Gates	41



4.2.5 Products	
4.2.6 Auction Results	43
4.2.1 Reduction (Maintenance) Periods	44
4.2.2 Comments	45
4.3 Bid Management	46
4.3.1 Bid states	
4.3.2 Bid Submission checks	48
4.3.3 Credit Limit checking	49
4.3.4 New Bid Creation through UI	50
4.3.5 New Bid creation through File Upload	56
4.3.6 Copy/paste from Excel	
4.3.7 View bid screen	
4.3.8 Bid List	59
4.3.8.1 Bid identification	62
4.3.8.2 Bid blocks	63
4.3.8.3 Bid Parameters	64
4.3.9 Bid Modification	
4.3.10 Bid Cancellation	66
4.3.11 Surrogate bidding	
4.4 Default bids	
4.4.1 Default Bid submission checks	
4.4.2 Default Bids exceeding OC	
4.4.3 New default Bid Creation	69
4.4.4 Copy/paste from Excel	71
4.4.5 Default Bid Modification	71
4.4.6 Default Bid Cancellation	
4.4.7 Surrogate Default bidding	
4.5 Shadow Auctions	
4.5.1 Business process overview	
4.6 ALLOCATION RESULT	
4.6.1 Allocation Result Control	
4.7 Secondary Market	
4.7.1 Transfer of capacity rights	
4.7.1.1 Transfer Notification submission rules	
4.7.1.2 New Transfer Notification through GUI	
4.7.1.3 New transfer notification through File Upload	
4.7.1.4 Transfer notification control	85
4.7.2 Resale of capacity rights	
4.7.2.1 Resale Notification submission rules	
4.7.2.2 New Resale Notification through GUI	88
4.7.2.3 New resale notification through File Upload	
4.7.2.4 Resale notification control	
4.8 CAPACITY RIGHT PORTFOLIO MANAGEMENT	
4.8.1 Review details of capacity right portfolio	
4.9 ITR DESIGNATION	
4.9.1 New ITR Designation through GUI	
4.10 PROGRAMMING AUTHORIZATION MANAGEMENT	
Glossary	101



1. About This Guide

1.1 WHAT THIS GUIDE COVERS

Welcome to the **e-terra***Market ENTSO-E Capacity Auction* User's Guide. This guide explains how to use the **e-terra***Market ENTSO-E Capacity Auction*'s GUI to perform the participant tasks to buy transmission capacity on boundaries between cross-border countries.

1.2 WHO SHOULD READ THIS GUIDE

This guide is primarily intended for:

• Registered Participants

- <u>Capacity Trader</u>: Acquires capacity on the capacity market through the Transmission Capacity Allocator (TCA). The capacity in question may be acquired on behalf of an Interconnection Trade Responsible or acquired to be sold on the secondary market.
- <u>Read only users</u>: Because read only users have limited access, some areas and functionalities described in this guide might not be available for them

This guide assumes familiarity with the concepts of capacity auction. Users should also be familiar with basic computer concepts related to browsers, windows, menus, and mouse.

1.3 HOW THIS GUIDE IS ORGANIZED

This guide includes the following chapters:

- About This Guide: This chapter describes what this guide covers, who should read it, how it's organized, and the conventions it uses.
- Introduction to e-terra*Market* ENTSO-E Capacity Auction: Provides an overview of the system, its components and what it does. Explains terms and concepts users need to know when working with the system.
- System Features: Presents the GUI screens and features. Explains basic GUI tasks, such as logging in and menu navigation.





- **Participant Tasks:** Explains how to perform the individual tasks to deal with transmission capacity. They include:
 - 1. <u>Auction process</u>, to explain how the Allocation Platform will run the explicit capacity auction.
 - 2. <u>Bidding, to explain how to make and change bids using the tool.</u>
 - 3. <u>Auction results</u>, to help the user to interpret the auction final results.
 - 4. <u>Secondary Market</u>, to explain how to declare transfer and resale notifications
 - 5. <u>Management of Capacity Right Portfolios</u>, to follow the update of capacity rights after auction allocation, auction cancellation, secondary market and capacity curtailment
 - 6. <u>ITR Designation</u>, to explain how to change ITR designation on a long-term auction
 - 7. <u>Management of Programming Authorizations</u>, to be used by participants in the nomination process

1.4 CONVENTIONS

The following formatting conventions are used in this document.

Table 1 Formatting Conventions

Convention	Example	Explanation
>	Go to Enterprise > Parameters	Indicates the selection path to a menu option.
	To log in:	Indicates one of multiple procedures, which are given within the same chapter section.

The following abbreviations are used by the **e-terra***Market ENTSO-E Capacity Auction* system and this document.

Table 2 Abbreviations

Abbreviation	Explanation
ATC	Available Transmission Capacity
AAC	Already Allocated Capacity



Abbreviation	Explanation
СТ	Capacity Trader
ITR	Interconnection Trade Responsible
LT	Long Term (yearly or monthly)
LTC	Long Term Contract
NTC	Net Transfer Capacity
OC	Offered Capacity
SO	System Operator
ТСА	Transmission Capacity Allocator
ттс	Total Transfer Capacity





2. Introduction to e-terra*Market ENTSO-E Capacity Auction*

2.1 SYSTEM OVERVIEW

"Capacity auction" module of **e-terra***market* platform developed by GE supports the full process from the identification and publication of offered capacity to the publication of allocation results. The allocation of capacity rights is supported by a market based matching process taking as input capacity bids submitted by market participants.

The proposed solution enables to manage explicit auctions on several borders.

The following sections discuss the operational processes of the market participant's web interface in details. They explain various terms and concepts used within the context of the **e-terra***Market ENTSO-E Capacity Auction* system.



2.2 WHAT USERS SHOULD KNOW

2.2.1 Terms & Concepts

Other **e-terra***Market ENTSO-E Capacity Auction* terms and concepts you should be familiar with are as follows:

- **TCA**: They are responsible for the organization and the allocation of the auctions. They operate the capacity auctioning system and organize the auctions.
- Market Participant :
 - Capacity Trader Acquires capacity on the capacity market through the TCA. The capacity in question may be acquired on behalf of an Interconnection Trade Responsible or acquired to be sold on the secondary market. They can view the public information for the market participants and their own bids and rights (submitted bids and allocated transmission capacity rights), they can maintain, upload, download them
 - **ITR**: Interconnection Trade Responsible. They are Balance Responsible Party (BRP) or depend on one BRP. They are recognized by the Nomination Validator for the nomination of allocated capacity.
- **TSO**: Transmission system operator. They are responsible for determining available capacity on the borders (ATC). They can view the public information for the market participants.
- **Gate:** It is a period of time during which some actions can be done with the system. A gate opens and closes at pre-defined times. In the Capacity Auction System, some processes are triggered at the opening or the closure of auction gates (auction publication, auction clearing, auction results processing).
- **Products:** A product can be defined as a block composed of 1 or more time intervals which are not necessarily contiguous, but with a constant value (a product doesn't define a volume, it defines a profile). The different blocks can be attached to separate auctions or to the same auction. Each block is cleared separately.



2.2.2 About Inputs

Inputs from participants to **e-terra***Market* ENTSO-E Capacity Auction include:

- Capacity Bids that can be manually uploaded as ECAN Bid Document file v4r0 via the menu File > Upload or entered on the GUI.
- Resale Notifications that can be manually uploaded as ECAN Rights Document file v4r0 via the menu File > Upload or entered on the GUI.
- Default Bids that can be manually entered through the GUI.
- Transfer Notifications that can be manually uploaded as ECAN Rights Document file v4r0 (or entered on the GUI).

2.2.3 About Data outputs

Data outputs to participants from **e-terra***Market ENTSO-E Capacity Auction* include:

- Confirmation of registration in the System received via email by the participants.
- Auction characteristics, displayed in the GUI and published on JAO's website
- Bid and resale Acknowledgment Document (ENTSO-E ACK document) received via email by the participants and downloadable through the GUI by the participants.
- Allocation result document (ECAN Allocation Result document v4r0) downloadable through the GUI by the participants.
- Capacity Right Portfolio Document (ECAN Rights Document file v4r0) downloadable through the GUI by the participants
- Transfer confirmation as ECAN Rights Document file v4r0 received via email by the participants and downloadable through the GUI by the participants
- Long-Term Programming Authorizations as ECAN Rights Document file v4r0 received via email by the participants and downloadable through the GUI by the participants
- Daily Programming Authorizations as ECAN Rights Document file v4r0 received via email by the participants and downloadable through the GUI by the participants



2.2.4 About Capacity Auction

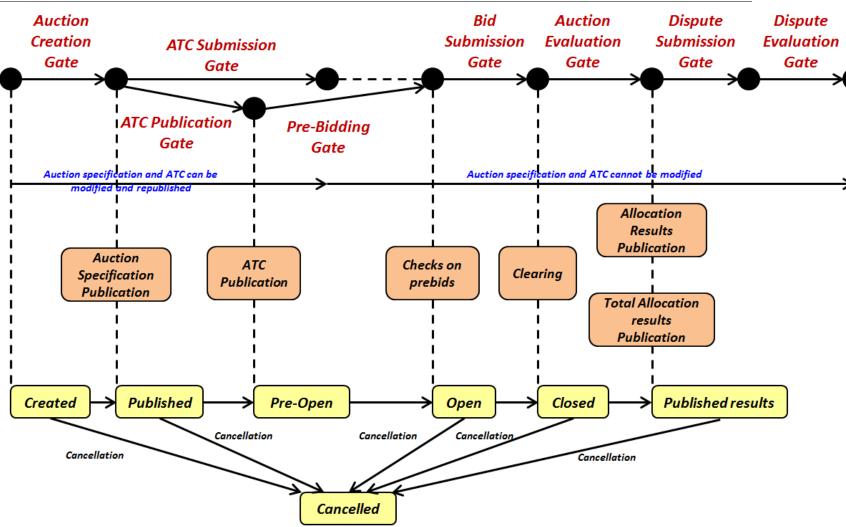
NOTE

For more information, please refer to the Glossary.

Capacity Auction overall process is organized in the following phases:

- <u>Basic registration</u>: JAO registers the Registered Participant and its individual Users in the system.
- <u>Auction definition</u>: Auctions are created using parameters according to the border, direction and horizon;
- <u>Auction publication:</u> Auction specification is published to the market participants. This publication is triggered at 'Auction creation' gate closure.
- <u>ATC submission</u>: ATC is submitted by TSOs to the **e-terra** market ENTSO-E Capacity Auction;
- <u>ATC publication</u>: At closure of "ATC publication" gate, the ATC is published on JAO's website and ENTSO-E Transparency Platform in the form of an ECAN Capacity document v4r0. If a TSO submits an ATC document after "ATC publication" gate closure, then a new version of ATC document is published on JAO's website and ENTSO-E Transparency Platform;
- <u>LT Resale</u>: At closure of "LT Resale" gate, a first version of OC is published on JAO's website and ENTSO-E Transparency Platform in the form of an ECAN Capacity document v4r0. If a TSO submits an ATC document after "LT resale" gate closure, then a new version of OC document is published on JAO's website and ENTSO-e Transparency Platform.
- <u>Bidding</u>: Market participants submit bids to the auction in order to request transmission capacity. Bids can be submitted during 'Pre-Bidding' gate and 'Bid submission' gate that have been configured and scheduled for the related auction.
- <u>Clearing</u>: Auction results are processed by applying auction algorithm. This matching process is triggered at the opening of the Auction evaluation gate.
- <u>Allocation result publication</u>: Detailed allocation results are published to the capacity traders. This publication is triggered at the closure of the Auction evaluation gate.
- <u>Dispute:</u> Outside of the capacity auction system, Participants may contest the auction results during the Dispute submission gate. This may lead JAO to cancel the auction.







Gate	Auction Status	Actions on gate opening	Actions on gate closure
Auction creation	Created	Automatic instantiation of the auction from auction template (market configuration)	Publication of auction to market participant UI Publication of auction specification (without offered capacity) on JAO's website
ATC submission	Published then Pre-Open		Final ATC is sent before closure of this gate Auction specification can be updated no later than closure of this gate
ATC publication	Published		Publication of offered capacity on JAO's website, ENTSO-E Transparency Platform and TSOs
LT Resale	Published		Publication of offered capacity and Auction specification on JAO's website, ENTSO-E Transparency Platform and TSOs
Default Bidding	Published		Transformation of default bids into pre-bids if pre- bidding gate exists or into bids otherwise.
Pre-bidding	Pre-Open		larket Participant during this ate
Bid submission	Open	Bid submission from Marke	t Participant during this gate
Auction evaluation	Closed	Processing auction results	Sending of provisional auction results to market participants and TSOs Publication of provisional auction results on JAO's website and ENTSO-E Vista
Dispute Submission	Published Results		their contestations (if any) re of this gate
Dispute Processing	Published Results		



3. System Features

3.1 A LOOK AT THE GUI

E-terra*Market ENTSO-E Capacity Auction* is accessed through a web-based GUI. The following figure shows the **Main screen**. This screen is the GUI's primary access point to the system features and functions.

File Auction Bid Capacity right Secondary market Programming authorizations Settlement Bulletin Board Options	eCAT SYSTEM
Welcome page This is the Auction display application. Please use the main menu on the top of the page	
	LEGAL NOTCE (CONTACT US (SUPPORT - 49(9)) 16 49059 JONT ALLOCATION OFFICE S.A., ZIVERINEDERLASSUNG FRESHO

Figure 1 Main screen

3.1.1 Main Screen

From the main screen, as from any other screen, all **E-terra***Market ENTSO-E Capacity Auction* **Participant screens** can be reached. These screens present the major features and functions to buy capacity, transfer or resell capacity, review capacity right portfolios and programming authorizations.

• The **menus** offer features for performing standard functions such as auction review. Placing the cursor on a menu title causes the menu to drop down.

3.2 SCREEN LAYOUT

The **e-terra***Market ENTSO-E Capacity Auction* screens share a common layout, with:



- <u>Filtering criteria pane</u>: the topmost area offers a set of filters that can be used to search auctions, bids, events or allocation results, depending on the screen currently displayed.
- List pane: In the <u>center</u>, the search result is displayed as a list of items.

Each row provides some summary information on an auction, a bid, a file or an event. The list may also display a few action icons for each row, providing a quick way to open or download a file, or to create, modify or cancel a bid.

• <u>Details pane</u>: The <u>bottom</u> part of the screen shows all the details about the item currently selected from the list. For an auction, that would be its identification details, the product and the capacity offered or gates. All this information is organized in multiple tabs.

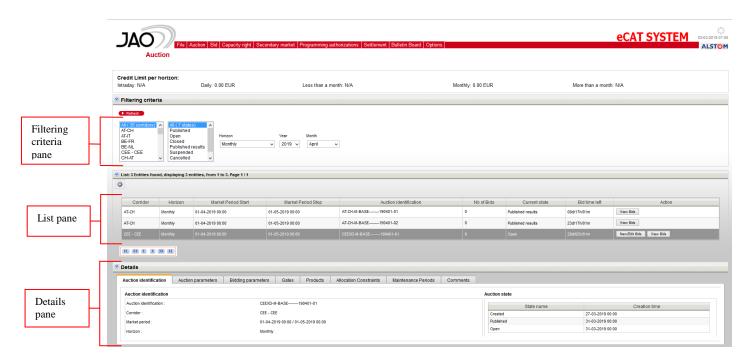


Figure 2 : GUI Screen Layout

3.3 MENU HIERARCHY

The Main screen gives access to the various displays of the application through the menu bar, at the top of the screen, by clicking on a menu or a submenu item. Every stage in the lifecycle of an auction has one or more screens dedicated to it:

• Once an auction has been published, it can be reviewed in the Auction display through **Auction menu**.





• Participants can submit and review Bids through **New/Edit Bids submenu** in **Bid menu**.

• Participants can display the different versions of Bids in read-only mode through **Bids submenu** in **Bid menu**

• Participants can submit and review Default Bids through **New/Edit Default Bids** submenu in **Bid menu**.

• All documents either produced by or submitted to the ECAT system are available from a single screen through **Download submenu** in **File menu**.

• As soon as an auction has finished, the eCAT system computes and publishes the allocation results through **Allocation result submenu** in the Capacity right menu.

• The details of Capacity Right portfolios can be seen through the Capacity right list submenu in the **Capacity right menu**.

• All secondary market operations can be performed and checked through **Secondary market menu.**

• The details of Programming Authorizations can be seen through the Programming authorizations submenu in the **Programming Authorizations menu**.

• The modification of the designated ITR could be made through the **New ITR designation submenu** in the <u>Programming authorizations menu</u>

• The settlements can be exported through the Settlement menu

In addition, the **Options** menu allows users to change their password, the display time zone.

The following diagram shows the Main Unit screen's menus and the options available from them.

aranabro			nem		
File	Auction	Bid	Capacity Right	Secondary	Market
— Upload — Download		— Bids — New/Edit Bids — New/Edit Defai	Allocation Results Capacity right list	— New trans — Resale not	otification list fer notificatior ification list e notification
Programming — Programming — New ITR Des	g authorizatio			v message	Options Password change Session Setting -Log out

Figure 3 Drop-Down Menus

Placing the cursor on a menu title causes the menu to drop down.





Figure 4 Menus

3.4 NAVIGATING WITH THE GUI

3.4.1 Logging In and Out

► To log in to the e-terraMarket ENTSO-E Capacity Auction GUI

- 1. Open a new browser window.
- 2. Go the Start Session page of eCat located on JAO website.
- 3. Select your personal electronic certificate to use.

4. At the Login page, enter your User ID and Password in the appropriate fields. Note that the login fields are case sensitive.

- 5. Select the Time Zone
- 6. Click the *Log in* button and the Applications opens.

South Allocation Office	e-terraMarket ENTSO-E Capacity Auction for JAO
MUMS STEW	NITOU SSHARE 2237
eCAT System	electronic Capacity Auction Tool - eCAT
	To access to the capacity auction system, please login.
	User name:
	Password:
	TimeZone: Europe/Luxembourg
	Language: en 🗸

Figure 5 Login Page

- ► To log out from the **e-terra***Market* ENTSO-E Capacity Auction GUI:
- Select the Logout option from the Options menu.

This terminates your session and brings you to the Login Page.

3.4.2 Controlling Frames, Tabs, Menus, and Calendars

3.4.2.1 Frames

To show and hide a frame:

• Click on the Show/Hide control in the upper left corner of the frame.



	All (35 corr AT-CH AT-IT	idors) 🔦	All (7 states Published Open	5)	Horizon	Ye	ar	Month						
	BE-FR BE-NL CEE - CEE CH-AT		Closed Published r Suspended Cancelled	t	Monthly	v 2	2019 ¥	April	~					
1	List: 3 Entiti	ies found,	displaying 3 er	ntities, fi	rom 1 to 3. Page 1 / 1									
	Corridor	Horizon	Market Perio	d Start	Market Period Stop	Auction i	dentificati	n	Nb of Bids	Current st	ate Bid time	left	Acti	on
	AT-CH	Monthly	01-04-2019 00:	00	01-05-2019 00:00	AT-CH-M-BASE		01	0	Published res	ults 08d/17h/0)1m Vie	w Bids	
	Al-Ch	monuny												
	AT-CH	Monthly	01-04-2019 00:		01-05-2019 00:00	AT-CH-M-BASE	190401	02	0	Published res	ults 23d/17h/0	1m Vie	w Bids	
	AT-CH CEE - CEE	Monthly	01-04-2019 00: 01-04-2019 00:	:00		AT-CH-M-BASE	112234		0	Published res	28d/02h/0		w Bids w/Edit Bids	View Bids
	AT-CH	Monthly	01-04-2019 00: 01-04-2019 00:	00	01-05-2019 00:00	5 K.	112234		10 million	Terror and				View Bids
	AT-CH CEE - CEE	Monthly	01-04-2019 00: 01-04-2019 00:	00 00 criteria	01-05-2019 00:00	CEEXD-M-BASE-			10 million	Terror and				View Bids
	AT-CH CEE - CEE	Monthly	01-04-2019 00: 01-04-2019 00:	00 00 criteria	01-05-2019 00:00 01-05-2019 00:00	CEEXD-M-BASE-			10 million	Terror and				View Bds
	AT-CH CEE - CEE	Monthly	01-04-2019 00: 01-04-2019 00: 21 21 21 21 21 21 21 21 21 21 21 21 21	00 00 criteria	01-05-2019 00:00 01-05-2019 00:00	CEEXD-M-BASE-	190401		0	Terror and			w/Edit Bids	View Bids
	AT-CH CEE - CEE	Monthly Monthly	01-04-2019 00: 01-04-2019 00: Filtering (List: 3 Entitle Corridor	:00 :00 criteria es found,	01-05-2019 00:00 01-05-2019 00:00 displaying 3 entities, fr	CEEXD-M-BASE-	-190401	-01	o	Open Nb of Bids	28d/02h/t	ilm Nee	w/Edit Bids	Action
criteria fi	AT-CH CEE - CEE	Monthly Monthly	01-04-2019 00: 01-04-2019 00: Filtering of List: 3 Entitle Corridor AT-CH	00 criteria es found, Horizon	01-05-2019 00:00 01-05-2019 00:00 displaying 3 entities, fr Market Period Start 01-04-2019 00:00	CEEXD-M-BASE-	- 190401 At AT-CH-M-I	-01	0 fication 99401-01	Open Nb of Bids 0	28d/02h/r	Im Nee	n/Edit Bids	Action

Figure 6 Hiding Frames

3.4.2.2 Tabs

- To select a tab:
 - Click on tab name. The selected tab will be displayed

Auction identification	Auction parameters Bidding parameters Gate	es Products	Allocation Constraints	Maintenance Periods	Comment
Auction identification			Auction state		
Auction identification :	CEEXD-M-BASE190401-01		State name	Creation time	e
Corridor :	CEE - CEE		Created	27-03-2019 00:00	
Market period :	01-04-2019 00:00 / 01-05-2019 00:00		Published	31-03-2019 00:00	
Horizon :	Monthly		Open	31-03-2019 00:00	



Figure 7 Selecting tab

3.4.2.3 Drop-down Menus

- To expand a drop-down menu:
 - Place the cursor over the menu name. Note that it is not necessary to click on the menu name to open the menu.

To close a drop-down menu:

• Move the cursor away from the menu name.



Figure 8 Drop-down menus

3.4.2.4 Pull-Down Menus

To open pull-down menus:

• Click on the arrow.

To select a menu item:

• Click on the item, it will be selected automatically.

Horiz	on		
Мо	nthly	-	
Yea	rly		
Mor	nthly		
Dail	у		-
Intra	aday		

Figure 9 Pull-down menus

To dismiss pull-down menus:

• Click outside local frame area.

3.4.2.5 Calendar Controls

- ► To launch the pop-up calendar for date selection, Click the calendar icon.
- ► To select a date, do one of the following:
 - Launch the pop-up calendar, click the scroll arrows to pick a month and year, and then select a date.
 - Or enter a date in the date field.

To dismiss pop-up calendars:

• Click outside local frame area.

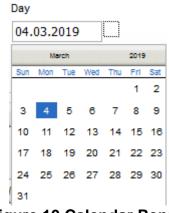


Figure 10 Calendar Popup

3.4.3 Working with Display Records and Other Text-Labeled Items

- ► To select a display record and other text-labeled items:
- Click on the text. For example, to select a data row on a screen, place the cursor over the row text and click the left mouse button.

Corridor	Horizon	Market Period Start	Market Period Stop	Auction identification		Nb of Bids	Current state	Bid time left	Action
				AT-CH-M-BASE190401-01	0				View Bids
AT-CH	Monthly	01-04-2019 00:00	01-05-2019 00:00	AT-CH-M-BASE190401-02			Published results	23d/17h/01m	View Bids
CEE - CEE	Monthly	01-04-2019 00:00	01-05-2019 00:00	CEEXD-M-BASE190401-01	0		Open	28d/02h/01m	New/Edit Bids View Bids
K K K X	» »								
etails									
uction identifica	ation Auction	n parameters Bidding paramete	rs Gates Products /	VIocation Constraints Auction results Maintenan	e Period	is Comme	nts		
Auction identific	ation				А	uction state			
Auction identificat	tion :	AT-CH	I-M-BASE190401-01			State name			Creation time
Corridor : AT-CH							Created		23:46
						Published 13-03-2019 00:00			
Market period :		01-04	-2019 00:00 / 01-05-2019 00:00			Open Closed		13-03-201	



Figure 11 Clicked on Text to Select Screen Items

If more than 12 items need to be displayed, the list is paginated. You can browse through the pages using the navigation buttons at the bottom of the list.

- To display the other records:
- Click on the arrows on the bottom of the list.
 - < and > arrows allow going to respectively previous and next screen.
 - << and >> arrows allow going to respectively previous and next ten screens.
 - \circ |< and >| arrows allow going to respectively the first and last page.

3.4.4 Filter & Sort Displays

3.4.4.1 Sort Rows

- To sort display records by ascending or descending order:
- Sort order of rows by clicking on screw, where they appear, in display column heading cells.

AL	ction	,							
Itering crite	ria								
Refresh II (35 corridors) T-CH T-IT E-FR E-NL EE - CEE H-AT st: 32 Entities fr	Published Open Closed Published Suspended Cancelled	Horizon		od stop tification tification tification tification					
Corridor	Horizon	Market Period Start	Market Period Stop	Auction identification	Nb of Bids	Current state	Bid time left	Action	
	Horizon Intraday	Market Period Start 03-09-2016 00:00	Market Period Stop 04-09-2016 00:00	Auction Identification AT-IT-H-HOURLY0024-160903-01	Nb of Bids	Current state Closed	Bid time left	Action View Bids	
AT-IT AT-IT					0		00d/02h/46m		
AT-IT AT-IT	Intraday	03-09-2016 00:00	04-09-2016 00:00	AT-IT-HOURLY0024-160903-01 AT-IT-HOURLY1624-160903-01 AT-IT-HOURLY1624-160904-01	0	Closed		View Bids	
AT-IT AT-IT AT-IT	Intraday Intraday	03-09-2016 00:00 03-09-2016 16:00	04-09-2016 00:00 04-09-2016 00:00	AT-IT-I-HOURLY0024-160903-01 AT-IT-I-HOURLY1624-160903-01	0	Closed Pre-open	00d/02h/46m	View Bids New/Edit Bids View Bids	
AT-IT AT-IT AT-IT CEE - CEE	Intraday Intraday Intraday	03-09-2016 00:00 03-09-2016 16:00 04-09-2016 16:00	04-09-2016 00:00 04-09-2016 00:00 05-09-2016 00:00	AT-IT-HOURLY0024-160903-01 AT-IT-HOURLY1624-160903-01 AT-IT-HOURLY1624-160904-01 CEEXD-D-DALYPRODU-160829-	0	Closed Pre-open Pre-open	00d/02h/46m	View Bids NewEdt Bids View Bids NewEdt Bids View Bids	
XT-IT XT-IT XT-IT CEE - CEE CEE - CEE	Intraday Intraday Intraday Daily	03-09-2016 00:00 03-09-2016 16:00 04-09-2016 16:00 29-08-2016 00:00	04-09-2016 00:00 04-09-2016 00:00 05-09-2016 00:00 30-08-2016 00:00	AT-IT-HOURLY0024-86903-01 AT-IT-HOURLY1024-160903-01 AT-IT-HOURLY1024-160904-01 CEEDD-DALYPRODU-160829- 01	0 0 0 0 0	Closed Pre-open Pre-open Closed	00d/02h/46m	Vew Bids New/Edt Bids View Bids View Bids View Bids View Bids	
хт-гт хт-гт хт-гт хт-гт хте - СЕЕ хее - СЕЕ хн-DE	Intraday Intraday Intraday Daily Monthly	03-09-2016 00:00 03-09-2016 16:00 04-09-2016 16:00 29-08-2016 00:00 01-10-2016 00:00	04-09-2016 00:00 04-09-2016 00:00 05-09-2016 00:00 30-08-2016 00:00 01-11-2016 00:00	AT-IT-H-HOURLY0024-160903-01 AT-IT-H-HOURLY1624-169093-01 AT-IT-H-HOURLY1624-169093-01 CEEXD-0-DALYPRODU-16908-0 01 CEEXD-0-DALYPRODU-16902- CEEXD-0-ALYPRODU-169092-	0 0 0 0 0 0 9	Closed Pre-open Pre-open Closed Closed	00d/02h/46m	Vew Bids	
AT-IT AT-IT AT-IT CEE - CEE CEE - CEE CH-DE CH-DE	Intraday Intraday Intraday Daily Monthly Daily	03-09-2016 00 00 03-09-2016 16:00 04-09-2016 16:00 29-08-2016 00:00 01-10-2016 00:00 02-09-2016 00:00	04-09-2016 00:00 04-09-2016 00:00 05-09-2016 00:00 30-08-2016 00:00 01-11-2016 00:00 03-09-2016 00:00	AT-IT-H-HOURLY0024-160903-01 AT-IT-H-HOURLY1624-160903-01 AT-IT-H-HOURLY1624-160903-01 CEE-DO-D-DAILYPRODU-166028- 01 CEE-DO-D-DAILYPRODU-166028- 01 CEE-DO-DAILYPRODU-166020- 01	0 0 0 0 0 9 0 0	Closed Pre-open Pre-open Closed Closed Closed	00d/02h/46m	Vee Bos NewEdt Bos NewEdt Bos NewEdt Bos New Bos Vee Bos Vee Bos Vee Bos	
AT-IT AT-IT CEE - CEE CEE - CEE CH-DE CH-IT CH-IT	Intraday Intraday Intraday Intraday Daily Daily Daily Intraday	03-09-2016 00:00 03-09-2016 16:00 04-09-2016 16:00 29-08-2016 00:00 01-10-2016 00:00 02-09-2016 00:00 03-09-2016 00:00	04-09-2016 00:00 04-09-2016 00:00 05-09-2016 00:00 05-09-2016 00:00 01-11-2016 00:00 03-09-2016 00:00 04-09-2016 00:00	AT-IT-H-HOURLY0024-160903-01 AT-IT-HOURLY1624-160903-01 AT-IT-HOURLY1624-160904-01 CEEXD-D-DAILYPRODU-160829-01 CEEXD-H-BASE CEEXD-H-BASE CHOD-D-DAILYPRODU-160902-01 CH-IT-HOURLY1024-160903-01	0 0 0 0 0 0 0 0 0 0 0 0	Closed Pre-open Pre-open Closed Closed Closed Closed	00d/02h/46m 01d/02h/46m	Vew Bds New Eds User Bds New Eds Bds Vew Bds Vew Bds Vew Bds Vew Bds Vew Bds	
AT-IT AT-IT CEE - CEE CEE - CEE CE- CEE CH-DE CH-IT CH-IT CH-IT	Intraday Intraday Intraday Daily Monthly Daily Daily Intraday	03-09-2016 00 00 03-09-2016 16:00 04-09-2016 16:00 29-08-2016 00:00 01-10-2016 00:00 02-09-2016 00:00 03-09-2016 00:00 03-09-2016 16:00	04-09-2016 00:00 04-09-2016 00:00 05-09-2016 00:00 01-01-2016 00:00 01-11-2016 00:00 04-09-2016 00:00 04-09-2016 00:00	AT-IT-H-HOURLY0024-160903-01 AT-IT-H-HOURLY1624-160903-01 AT-IT-H-HOURLY1624-160903-01 CEEXD-D-DAILYPRODU-160828- 01 CEEXD-D-DAILYPRODU-160829- 01 CH-DE-D-DAILYPRODU-160902- 01 CH-TE-HOURLY024-160903-01 CH-IT-H-HOURLY1624-160903-01	0 0 0 0 0 0 0 0 0 0 0 0 0 0 0	Closed Pre-open Pre-open Closed Closed Closed Closed Pre-open	00d/02h/46m 01d/02h/46m 00d/02h/46m	Vere Bds New Eds Bds, Vere Bds New Eds Bds, Vere Bds Vere Bds Vere Bds Vere Bds Vere Bds New Eds Eds, Vere Bds	
Corridor AT-IT AT-IT AT-IT CEE - CEE CEE - CEE CEE - CEE CH-IT CH-IT CH-IT CH-IT CH-IT CH-IT FR-ES	Intraday Intraday Intraday Intraday Daily Daily Intraday Intraday Intraday	03-09-2016-00-00 03-09-2016-16:00 04-09-2016-16:00 25-08-2016:00:00 01-10-2016:00:00 02-09-2016:00:00 03-09-2016:16:00 04-09-2016:16:00	04-09-2016 00:00 04-09-2016 00:00 05-08-2016 00:00 33-08-2016 00:00 01-11-2016 00:00 03-09-2016 00:00 04-09-2016 00:00 04-09-2016 00:00 05-09-2016 00:00	AT-IT-H-IOURLY0024-160903-01 AT-IT-H-IOURLY1624-160903-01 AT-IT-H-IOURLY1624-160903-01 CEEXD-IN-BALFRODU-160828-01 CEEXD-IN-BASE	0 0 0 0 0 0 0 0 0 0 0 0 0 0 0 0 0 0 0	Closed Pre-open Pre-open Closed Closed Closed Closed Pre-open Pre-open	00d/02h/46m 01d/02h/46m 00d/02h/46m	Vere Bids New Eds Dies, Vere Bids New Eds Bids, Vere Bids Vere Bids Vere Bids Vere Bids New Eds Bids, Vere Bids	

Figure 12 Sorting Criteria Rows



 Select the sorting criteria. The buttons right & Left allow choosing the columns on which the criteria is based here Corridor, Bid time left, Market period (or Delivery period) start and horizon. The Up & Down buttons allow to specify the order by between the columns.

3.4.4.2 Filter Rows

► To filter display records:

- In Filtering criteria frame, select the various criteria by clicking on one item or none in the different lists.
- Click on the *Refresh* button in the top left corner.

Refresh Refresh NI (35 comdors) T-CH T-CH T-IT EI-FR EI-NL EIE-NL EIE-NL EIE- CEE H-AT	 All (7 state Published Open Closed Published Suspende Cancelled 	Horizon Monthly d	Vear Month V 2019 V April V]					
	und, displaying 3 e	entities, from 1 to 3. Page 1 / 1							
Corridor	rridor Horizon Market Period Start		Market Period Stop Auction identification			Nb of Bids	Current state	Bid time left	Action
		y 01-04-2019 00:00 01-05-2019 00:00 AT-CH-M-BA							View Bids
AT-CH	Monthly	01-04-2019 00:00	01-05-2019 00:00	AT-CH-M-BASE190401-02			Published results	23d/17h/01m	View Bids
CEE - CEE	Monthly	01-04-2019 00:00	01-05-2019 00:00	CEEXD-M-BASE190401-01	I-01 0		Open	28d/02h/01m	New/Edit Bids View Bids
ic < 🔪 > Petails		n parameters Bidding parameter	ers Gates Products	Vilocation Constraints Auction results Ma	intenance Perio	ods Comm			
Auction identific	cation Auctio	n parameters Bidding parameter	ers Gates Products	viocation Constraints Auction results Ma	intenance Perio	oas Comm	ents		
Auction identif	fication					Auction state			
Auction identific	cation :	AT-CI	H-M-BASE190401-01				State name		Creation time
Corridor : AT-CH						Created			019 23:46
						Published			019 00:00
Market period :		01-04	4-2019 00:00 / 01-05-2019 00:00			Closed			019 00:00
Horizon :		Monti	hlv			Published resu	Its		019 00:00

Figure 13 Filter Rows & Refresh

3.4.5 Changing the Password

- Go to Options > Password change
- Enter the old password
- Enter a new password
- Re-enter the new password to confirm it.
- Click the *Change* button.



Change password

P04_U1
Change

Figure 14 Password Change Dialog



4. Participant Tasks

E-terra*Market ENTSO-E Capacity Auction* software provides market participants with a set of web pages for direct entry and file upload of bids.

When data are directly entered through the web page, the system carries out all necessary data validation and explicit error messages are sent back to the user in case of data rejection.

When data are sent by a market participant through an XML file transfer, then an ENTSO-E acknowledgement document is sent back to the sender.

The web interface of the **E-terra***Market ENTSO-E Capacity Auction* product offers a set of functionalities to the Market players, allowing them to interact with the capacity auction process:

- View auction specifications (Auction parameters, products, gates, maintenance periods)
- Submit and review default bids
- Submit and review capacity bids
 - ✓ Submit bids through the interactive user interface
 - ✓ Import bids as an XML file using an ENTSO-E Bid document compliant with ECAN version 4 format
- View allocation results (awarded bids)
 - ✓ Display allocation results through the interactive user interface
 - ✓ Export allocation results by displaying or downloading the allocation results through an XML file. This XML file is an ENTSO-E Allocation Result document compliant with ECAN version 4 format
 - ✓ Export allocation results to a CSV file
- Declare and review secondary market notifications
 - ✓ Declare transfer notifications through the interactive user interface
 - ✓ Import transfer notification XML file using an ECAN Rights document v4r0
 - ✓ Confirm transfer notifications through the interactive user interface (Italian borders only)
 - ✓ Display a list of approved transfers
 - ✓ Declare resale notifications through the interactive user interface



- ✓ Import resale notification XML file using an ECAN Rights document v4r0
- ✓ Display a list of confirmed resale
- View Capacity right portfolios
- Declare a change on ITR designation for a given auction
 - $\checkmark\,$ Declare a change on ITR designation using the New ITR designation screen
- View the details of Programming Authorizations
- Download files



4.1 FILE MANAGEMENT

The file management of **e-terra***Market ENTSO-E Capacity Auction* lets participants manage many various files including bid files, secondary market notification documents.

The capacity auction process relies on the reception and the transmission of several files. Participants can upload and download some of them.

The list is displayed below:

Тад	Sender	Receiver	Format	Document
Bid for capacity	СТ	JAO	ECAN	Bid Document
Auction results (CT)	JAO	СТ	ECAN	Allocation results
Transfer Notification	CT	JAO	ECAN	Rights document
Approved Transfer (CT)	JAO	СТ	ECAN	Rights document
Return Notification	CT	JAO	ECAN	Rights document
ENTSO-E Status Request	CT	JAO	ENTSO-E	Status Request
Capacity Right Portfolio (CT)	JAO	СТ	ECAN	Rights document
Programming Authorizations (CT)	JAO	СТ	ECAN	Rights document

Figure 15 : Capacity auction files

4.1.1 File Upload

- ► To upload a Bid file:
- Go to the menu File > Upload.

File Upload

		Browse Upload				
	00 %					
1.000		Manager	0.4	Market Period Start	Market Period Stop	Ack.
Logging time		Message	Status	Market Feriou Start	Market Ferrou Stop	ACK.
Logging time 08-06-2011 15:50:00	Œ	Parsing of status request file '02-ESR-FP1-201101.xml' er File is 'fully rejected'		01-01-2011 00:00	01-02-2011 00:00	ACK.

LEGAL NOTICE [CONTACT US |SUPPORT:+35227623838 |CASC.EU S.A.

Figure 16 File upload screen

- Click on the Browse button
- An Open pop-up allows the selection of the file to be uploaded
- The name of the selected file appears in the field.



- Click on the Upload button
- The log table displays information about the finished upload and its status.
 - Logging time : Date of log process
 - Message : Log message about upload
 - Status: Message Fully Accepted / Message Fully Rejected
 - Market Period Start/Stop : target period of the auction

4.1.2 File Download

The File download screen provides access to all documents available in the capacity auction system to which participants have legitimate rights: their bids, the allocation results, their secondary market notifications, their capacity right portfolios and the related acknowledgement files when applies.

To display information about downloadable files:

• Go to File > Download



	File D	ownload	Auction Bid	Capacity	γ right ∣ Secondary n	narket Prog	ramming	authorizatio	ns Sett	lement	Bulletin E	ioard C	Options AL	STO	M
iltering crit	teria														
Refresh															
be			Domain			Status					Horizon		Date start		
All (14) Allocation results Approved transfer Bid Capacity curtailment				SWISS-BOF		All (5) A01 - Mess				^	ALL(4) Long-Terr	\sim	31.01.2019		
					(1-BORDER (2-BORDER	A02 - Mess A03 - Mess		rejected ains errors at	the time:	s	Daily Intraday		Date stop		
apacity curtai apacity rights		FRANCE-ITALY-BORDER SWITZERLAND-ITALY-BORDER				Z01 - Mess	01 - Message fully accepted under reserve Un 03 - Message contains errors at the times s					1	01.04.2019	105	
aily program	ning authoriza	tion	GREECE-	ITALY-BORI	DER	200 11000	age com		are arres				Registration tim	e	
TSO status re R Designatio	'n		AUSTRIA-	A-ITALY-BOF	DER								Market period		
ntraday progra	imming autho	rization v	SWITZER	LAND-AUS	TRIA-BORDER 🗸					\sim		\sim			
st: 5 Entities f	ound, displayi	ng 5 entities, f	from 1 to 5. Pa	ge 1 / 1											
Registration	Domain	Market	Market	Horizon	Identificati	on	Version	Document	Status		elated	Relate		Action	
time	Domain	period start	period stop	110112011		011	verbion	type	oluluo		ification	versio		/ louon	
13-03-2019 00:00	CEE_DOMAIN	06-02-2019 00:00	07-02-2019 00:00	Long-Term	P_A-LT-CEE2019020	6	1	A23					SYSTEM	💕 🛃	I
13-03-2019 00:00	CEE_DOMAIN	05-02-2019 00:00	06-02-2019 00:00	Long-Term	P_A-LT-CEE2019020	5	1	A23					SYSTEM	<i>6</i>	ſ
02-02-2019 23:46	CEE_DOMAIN	04-02-2019 00:00	05-02-2019 00:00	Long-Term	P_A-LT-CEE2019020	4	1	A23					SYSTEM	💕 🔛	ſ
01-02-2019	CEE_DOMAIN	03-02-2019 00:00	04-02-2019 00:00	Long-Term	P_A-LT-CEE2019020	3	1	A23					SYSTEM	iii 🛛	
23:46		01-02-2019	01-03-2019	_	A R-CEEXD-M-BASE		4	A25					OP1	iii 🖬	J

Figure 17 File Download screen

- To filter the data in the Download screen:
- In Filtering Criteria frame.
 - Select the Document Type
 - Select Domain
 - Select Status
 - Select Horizon
 - Select Start Date and Stop Date
 - If Registration time is checked it will be the dates of a period that intersects with the day the searched files were submitted or generated



- If Market period is checked, it will be the dates of a period that intersects with the Market period of the searched files
- Click on the *Refresh* button in the top left corner of the Filtering criteria frame.

JAC	File D	File # ownload	Auction Bid	Capacity	right Secondary r	narket Progr	amming ;	el	Settle	ment Bulletin B	oard Options		019 07:0	
- iltering criteria	a													
rpe All (14) Allocation results Approved transfer Bid Capacity curtailmer Capacity rights port Daily programming ETSO status reque TR Designation Intraday programmi .ist: 1 Entities found	folio authoriza st ing author	ization 🗸	SWITZERL SWITZERL ITALY-FRAI CWE-ARE/ FRANCE-S DENMARK CEE_DOM HR_HU_D SI_HR_DO	AND-GERM NCE-BORD A SPAIN-BORI 1-DENMAR AIN OMAIN MAIN	RIA-BORDER IANY-BORDER ER	Z01 - Messa	age fully re age conta age fully a		r reserve	Undefined	Date sto 01.04	.2019 p		
Registration time	Domain	Market period start	Market period stop	Horizon	Identifica	tion	Version	Document type	Status	Related document identification	Related document version	User	Action	A
31-01-2019	DOMAIN	01-02-2019	01-03-2019	Long-Term	A R-CEEXD-M-BASE-	190201-03	1	A25				OP1	iii -	

Figure 18 File Download screen after filtering

Download screen fields table:

Document Report / Field Name	Description
Registration time	Date of reception of the file by the capacity auction system
Domain	Domain belonging to the file
Market period Start	Start delivery date
Market period Stop	Stop delivery date
Horizon	Time horizon



Identification	Identification of the document
Version	Version of the document
Document Type	Document Type (Bid => Bid document)
Status	Document Status after upload
Related document identification	Identification of the acknowledgement file generated by the capacity auction system to external users (participants).
Related document version	Acknowledgment version
User	Sender user of the document
Action	Folder icon (): open the submitted document in a XML viewer Floppy icon (): allow to open or to save a copy of the submitted document in its original format
Acknowledgment	Folder icon : open the generated acknowledgement file or statement or notice in a XML viewer Floppy icon : allow to open or to save of the generated acknowledgement file or statement or notice in its original format

- ► To view the document in the Download screen:
- Click on Folder icon (🖾) in Action
- The document is displayed through a Document viewer



			TIME SERIES ALLOCA	TION RESULT DOCU	MENT					
Documer	nt Identification		Version	Date a	nd Time	E.	Document Type			
A_R-CEEXD-M	4-BASE190201-03		1 2019-01-31T22:46:00Z				ocation Result (document		
Sender R	ole Receiver	Role	Bid Start and End Date Domain			Subj	ectParty S	SubjectRole		
10X1001A1001A57U 7	TCA 10YFR-P04C	CT 20	019-01-31T23:00Z/	2019-02-28T23:0	0Z 11XCENTRAL-AO	X 10YFR	-P04C	СТ		
TS Id.	Auction Id.	Тур	e Area (In/out)	Contrac	t Contract Io	d. Unit	Currency	V Unit Price		
AllocationResults_TS_8	CEEXD-M-BASE 190201-03	EXT	10YCZ-CEPS 10YAT-APG		3101199M- AT-CZ-ZB03	MW	EUR	мwн		
BidDocu	ment ID	E	BidDocument	Bid II		Business type				
CEEXD-M-BASE	190201-03		1		BID00001-A	BID00001-AT-CZ A03				
Period	l Begin and End	Date/T	ime		Re	solution				
2019	9-01-31T23:00Z/2019-02	2-28T23:00)Z			P1M				
Position	Quar	ntity	Price	Amount	Bid Quan	tity	Bid Price Amount			
1	12	.0		0.0	12.0			1.0		

Figure 19 Action: open a file through the file viewer

- ► To open/save the document in its original format in the Download screen:
- Click on Floppy icon (🖃) in Action
- A File download pop-up opens

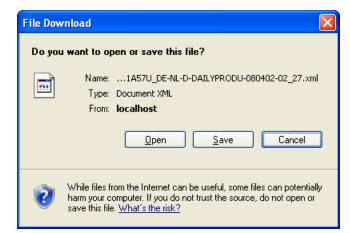


Figure 20 Action: open/save a file in its original format

- ► To view the contents of the acknowledgement file in the Download screen:
- Click on Folder icon (
 in column Acknowledgement
- The document is displayed through a Document viewer



	ACKNOWLEDGEMENT MESSAGE
--	-------------------------

Message Identification	Date and Time	Receiving Message Identification		Receiving Message Version	Receiving Payload Name
77836084	2019-01-27T22:46:00	Z CEEXD-M-BASE	-190201-03	1	
Sender		Role		Receiver	Role
10X1001A100	10X1001A1001A57U			10YFR-P04C	СТ
		MESSAGE ACKNOW	LEDGEMENT STA	TUS	
Reason Code Rea		ason Title		Reason Text	
A01	age Fully Accepted				

Figure 21 Acknowledgment / Action: open an acknowledgement file through the viewer

To open/save acknowledgement in its original format from the Download screen:

- Click on Floppy icon () in column Acknowledgement
- A File download pop-up opens



4.2 AUCTION MANAGEMENT

Auction creation gate process:

- At the closure of the 'Auction creation' gate, the Auction Specification becomes public.
- The auction status is changed to 'Published'.
- Market Participants can view the auctions through the Participant UI.

ATC submission and ATC publication gates process:

- During the 'ATC submission' gate, TSOs should submit the declaration of ATC.
- At the closure of the 'ATC publication' gate, the ATC is published on JAO's website and ENTSO-E Transparency Platform.
- If a LT Resale gate exists, Offered capacity is published first at the LT resale gate closure on JAO's website and ENTSO-E Transparency Platform, and at every change of capacity between the LT resale gate and ATC submission gate closure.

In **e-terra***Market ENTSO-E Capacity Auction*, the life-cycle of an auction is controlled by a set of states as described in the UML activity diagram below:

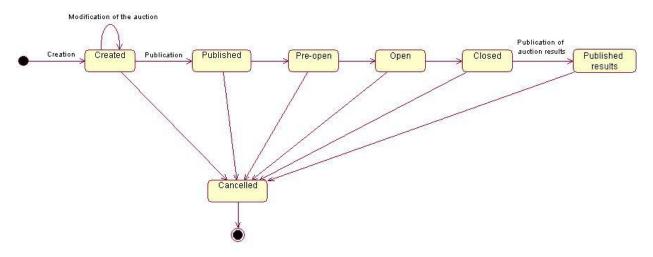


Figure 22 Auction lifecycle diagram





The auction states are described below:

State name	Description				
Published	The auction becomes public, and market participants can view the				
	auction.				
	System operators can no longer modify the attributes of the auction.				
Pre-Open	An auction is in 'Pre-Open' state during the 'Pre-Bidding' gate				
Open	An auction is in 'Open' state as soon as 'Bid submission' gate				
	opens and while 'Bid submission' gate is not closed.				
Closed	An auction is in 'Closed' state as soon as 'Bid submission' gate				
	closes and while auction results are not published.				
Published	The provisional auction results become public; they must be				
results	available in the participant interface. Results become final by				
	expiration of contestation period.				
Cancelled	An auction can be cancelled even if the auction results have been				
	published.				
	An auction which has been cancelled cannot be restored.				
	A cancelled auction can no longer be modified by system operators.				
	All gates of a cancelled auction are suspended.				
	This is a final state.				

- ► To access the Auction Display screen:
- Go to Auction menu
- **N.B.**: Auctions cannot be modified by market participants.

			e-terra	Market El	VISO-E C	apacity	Auction for J		
AO	File Auction	Bid Capacity right	Secondary market F	Programming authori		SYS Bulletin Boar			
Aud	ction								
dit Limit per				Marthur 0		Marriellan			
day: N/A	Daily: 0.00 EUR	Less than a	Less than a month: N/A		Monthly: 0.00 EUR		More than a month: N/A		
tering crite	ria								
Refresh									
(35 corridors) CH IT	 All (7 states) Published Open 	Horizon	Year	Month					
FR	Closed	Monthly	v 2019 v	April V					
-NL E - CEE	Published results Suspended								
-AT	✓ Cancelled	*							
h d Entition for	Ind, displaying 1 entities, 1								
. I chuies lou	ind, displaying renates, i	nom no n. Page 171							
	zon Market Period Start	Market Period Stop	Auction identifie	ation Nb of	Bids Current state	Bid time left	Action		
Corridor Hori		01-05-2019 00:00		401-01 0	Open	28d/02h/01m	New/Edit Bids View Bids		
	hly 01-04-2019 00:00	01-05-2019 00:00	CEEXD-M-BASE190	401-01 0					
	hly 01-04-2019 00:00	01-05-2019 00:00	CEEXD-M-BASE190	401-01					
E - CEE Monti		01-05-2019 00.00	CEEXD-M-BASE190	401-01	_				
E - CEE Mont		01-05-2019 00.00	CEEXD-M-BASE190	401-01					
E - CEE Mont		01-03-2019 00:00	CEEXD-M-BASE190						
E - CEE Mont	<u>» 1</u>				cation Constraints	Maintenance	Periods Comments		
E - CEE Monti M	Auction param			Products Allo		Maintenance	Periods Comments		
E - CEE Mont	Auction param	eters Bidding para	ameters Gates	Products Allo	iction state	Maintenance			
E - CEE Mont Mont Mont Mont Mont Mont Mont Mont	ation Auction param cation cation cat	ieters Bidding para	ameters Gates	Products Allo	ction state State name		Creation time		
	ation Auction param cation ation : C	eters Bidding para	imeters Gates 1	Products Allo	iction state	Maintenance 27-03-20 31-03-20	Creation time 19 00:00		

Figure 23 Auction Display Screen

Participants can filter the auctions they want to display using the Filtering criteria pane.

- ► To filter the listed auctions:
 - In Filtering criteria, select
 - Corridor (Multiple selections are allowed)
 - Auction state (Published, Pre-open, Open, Closed, Published results, Cancelled) (Multiple selections are allowed). At the first opening of the screen, the default selected values are "Pre-open" and "Open". If the user changes the selected values for auction state filter, then next opening of the screen will uses these values.
 - Horizon (Multiple selections are not allowed)
 - Click on *Refresh* button



Auctions matching the search criteria are listed in the List pane with the following information:

Column	Description
Corridor	The names of the border cross section for which the auction is defined.
Horizon	The type of time horizon (Yearly, Monthly, Daily, Intraday).
Market period start	Delivery start
Market period stop	Delivery stop
Auction identification ⁽¹⁾	Identification of the auction : the reference for the bids to be submitted
Nb of Bids	If the auction is opened or pre-opened: number of valid (Fully Accepted) bids already submitted by the connected Trader on this auction
Current state	Current state of the auction (Published, Pre-open, Open, Closed, Published results, Canceled)
Bid Time Left	Display the remaining time before 'Bid submission' gate closure in case the auction is marked as open or pre- open. It is the remaining time for bidding before auction closure.
Action	This column contains two icons:
	• New/Edit Bids: open the Bid matrix screen in edit mode in order to declare new Bids or to modify/cancel Bids on the selected auction. This icon is available only if the auction is Pre-open or Open.
	 View Bids: open the Bid matrix screen in read-only mode in order to display Bids for the selected auction. This icon is available whatever the auction state.



Corridor	Horizon	Market Period Start	Market Period Stop	Auction identification	Nb of Bids	Current state	Bid time left	Action
CEE - CEE								View Bids
CEE - CEE	Monthly	01-01-2019 00:00	01-02-2019 00:00	CEEXD-M-BASE190101-01	0	Published results		View Bids
CEE - CEE	Monthly	01-02-2019 00:00	01-03-2019 00:00	CEEXD-M-BASE190201-01	1	Published results		View Bids
CEE - CEE	Monthly	01-02-2019 00:00	01-03-2019 00:00	CEEXD-M-BASE190201-02	0	Published results		View Bids
CEE - CEE	Monthly	01-02-2019 00:00	01-03-2019 00:00	CEEXD-M-BASE190201-03	1	Published results		View Bids
CEE - CEE	Monthly	01-02-2019 00:00	01-03-2019 00:00	CEEXD-M-BASE190201-04	0	Published results		View Bids
CEE - CEE	Monthly	01-04-2019 00:00	01-05-2019 00:00	CEEXD-M-BASE190401-01	0	Open	28d/02h/01m	New/Edit Bids View Bids

Figure 24 Bid Time Left and Action in Auction Screen

⁽¹⁾ <u>Auction identification</u>: the reference of the auction to be used when submitting a bid. The auction ID has a naming convention:

- Corridor code on 5 characters (e.g. 'FR-BE') « »
- Horizon code on 1 character (Y for Yearly, M for Monthly, D for Daily, I for Intraday) « - »
- Product label on 10 characters (e.g. 'BASE-----' for Base product) « »
- Start day of the delivery period of the auction on 6 digits: format is YYMMDD where YY is the year, MM is the month, and DD is the day of the year « »
- Sequence number on 2 digits (starting by 1 and incremented in case of multirounds auction or auction cancellation)
- <u>Example</u> : FR-BE-M-BASE-----160201-01

By default, the auction list is sorted by increasing Bid time left.

More information can be displayed on an auction once selected from the list and scrolling down to the Details pane.

▶ When selecting an auction in List pane, Details pane is updated automatically

To improve readability, detailed information is organized in tabs.

The various tabs displayed are described below.



4.2.1 Auction identification

The <u>"Auction identification" tab</u> provides the same information as found in the list, along with a timetable summarizing the life cycle of the auction.

▶ In this tab, all the identification information of the selected auction is displayed.

Auction identification Auct	ion parameters Bidding parameters Gates	Products	Allocatio	n Constraints	Auction results	Maintenance Periods	Comments
Auction identification			A	Auction state			
Auction identification :	CEEXD-Y-BASE190101-01			Sta	ate name	Creation time	
				Created		24-11-2018 08:40	
Corridor :	CEE - CEE			Published		10-12-2018 08:40	
Market period :	01-01-2019 00:00 / 01-01-2020 00:00 Open			10-12-2018 08:40			
marner period .				Closed		02-01-2019 08:40	
Horizon :	Yearly			Published results	;	02-01-2019 08:40	



- In Auction identification part
 - o Auction identification : the reference needed for all the bids
 - \circ Corridor
 - Market Period with the start/stop date
 - **Horizon** (Monthly, Daily...)
- In <u>Auction state</u> there is the history of all the status of the auction with the state creation time. The last row in the list corresponds to the current state of the auction.

4.2.2 Auction Parameters

▶ In this tab, all the auction parameters information of the auction selected are displayed. All fields are read-only.



e-terraMarket ENTSO-E Capacity Auction for JAO

Auction identification Auction	parameters	Bidding parameters	Gates	Products	Allocation Constraints	Auction results	Maintenance	Periods	Comments
Auction type				Pric	ing parameters				
Auction type	Sealed				e unit of measurement	MWH			
Allocation mechanism	Merit Order				erve price ing procedure	N/A Uniform price			
Transfer parameters				Cap	acity percentage				
Resale allowance	~								
Transfer allowance	~								
Resale rule	Use-It-Or-Sell-It capacity	for all unused LT		ATC	percentage	100.0 %			
Allowed target period for secondary market	Full period								
Credit Limits Parameters									
Credit limit checking									
Bid rejection at bidding time									
Period to be secured	12-12-2018/31	1-05-2019							

Figure 26 : Auction Parameter

- In <u>Auction Type</u> part, the information displayed are:
 - Auction Type : Sealed
 - Allocation mechanism: Merit Order
- In <u>Pricing parameters</u> part :
 - Price measure unit (MWH) : configured for the corridor of the auction
 - **Pricing procedure** :Uniform price
- In <u>Transfer parameters</u> part:
 - Transfer parameter **Resale allowance** tells if Resale is allowed which can only be done on yearly auctions for a resale from yearly auction to monthly auction.
 - Transfer parameter **Transfer allowance** tells if Transfer is allowed which can only be done on yearly and monthly auctions.
- In <u>Capacity percentages</u> (ATC percentage = 100%)
- In <u>Credit limit parameters</u> part:
 - **Credit limit checking** parameter tells if financial guarantees are checked for the given auction.
 - **Bid rejection at bidding time** tells if bids can be rejected due to lack of credit limit.
 - Period to be secured

4.2.3 Bidding Parameters

► In this tab, all the bidding parameters information of the auction selected are displayed. All fields are read-only.



uction identification Auction parameters	Bidding parameters	Gates	Products	Allocation Constraints	Auction results	Maintenance Periods	Comments
Rids and blocks							
Maximum number of bids		20					
Coupled bids allowance		No					
Bid quantity			Bid prid	e			
Maximum participant rate	100.0	0%	Current	cy	6	Euro	
Maximum quantity	MW			· · ·			
Bid quantity increment	1		Bid pric	e increment	(0.01 EUR/MWH	

Figure 27 Bidding Parameter

- Define <u>Bids & blocks</u>:
 - **Maximum number of bids** the connected participant can submit for each corridor of the auction
 - Checked if **Coupled bids** are allowed
- Define <u>Bid quantity</u>
 - Maximum quantity
 - **Bid quantity increment** (the bid quantity must be a multiple of this quantity)
- Define Bid price
 - Currency : Euro
 - **Bid price increment.** Bid price must be a multiple of this value.

4.2.4 Auction Gates

In **e-terraMarket** *ENTSO-E Capacity Auction*, some processes are triggered at the opening or the closure of auction gates such as auction publication, auction clearing or auction results processing.

▶ In this tab, all information about the various gates, linked to the selected auction, are displayed. All fields are read-only.



Auction identification	Auction para	ameters	Biddi	ng paran	neters	Gates		Product
Name	Opened	Open tir	me	Closed	Closu	re time		
Auction creation	YES	04-01-2016	07:00	YES	07-01-20	16 07:05	*	
Auction cancellation	YES	04-01-2016	07:05	NO				
Default Bidding	YES	04-01-2016	07:05	YES	07-01-20	16 07:05		
ATC Publication	YES	04-01-2016	07:05	YES	10-01-20	16 08:45	=	
ATC submission	YES	04-01-2016	07:05	YES	10-01-20	16 08:45	-	
Pre-bidding	YES	07-01-2016	07:10	YES	10-01-20	16 08:45		
Bid submission	YES	10-01-2016	08:45	NO	10-01-20	16 09:30		
Auction evaluation	NO	10-01-2016	09:32	NO	10-01-20	16 09:35		
Dispute submission	NO	10-01-2016	09:35	NO	10-01-20	16 10:05	-	

Figure 28 : Auction Gate

The Gate list is displayed with the following information:

Column	Description
Name	Gate name
Opened	Yes / No
Open time	Open date
-	Format is "DD-MM-YYYY hh:mm", local time.
Closed	Yes / No
Closure	Closure date
time	Format is "DD-MM-YYYY hh:mm", local time.

4.2.5 Products

► In this tab, all the Products information of the selected auction are displayed. All fields are read-only.



Auction identification	Auction parameters	Bidding parameters	Gates	Products
Identification	Name			
BASE	Every day 00:00-24:00			

Figure 29 Products

4.2.6 Auction Results

► Auction results tab must be visible only when auction results have been published: the current state of the auction must be "Published results".

This tab displays the main auction results for each product which has been put on sale at the current auction. So, one row in the list corresponds to a product. Only products corresponding to the current auction are displayed.

tion identification	Auction parameters	Bidding parameters	Gates	Products	Allocati	on Constraint	s Aucti	on re
Allocation Border	Product identification	Product Name	Offered Capacity (MW)	Requested Capacity (MW)	Allocated Capacity (MW)	Auction Price (EUR/MWH)	Shadow Prices	
DE(50Hz) - PL	BASE	Every day 00:00-24:00	100.0	0.0	0.0	0.0	Detall	~
DE(50Hz) - CZ	BASE	Every day 00:00-24:00	100.0	0.0	0.0	0.0	Detall	
CZ - PL	BASE	Every day 00:00-24:00	100.0	0.0	0.0	0.0	Detall	
CZ - DE(TenneT)	BASE	Every day 00:00-24:00	100.0	0.0	0.0	0.0	Detall	
CZ - DE(50Hz)	BASE	Every day 00:00-24:00	100.0	0.0	0.0	0.0	Detall	
CZ - AT	BASE	Every day 00:00-24:00	100.0	0.0	0.0	0.0	Detall	
AT - SI	BASE	Every day 00:00-24:00	100.0	0.0	0.0	0.0	Detall	
AT - HU	BASE	Every day 00:00-24:00	100.0	0.0	0.0	0.0	Detall	
AT - CZ	BASE	Every day 00:00-24:00	100.0	12.0	12.0	0.0	Detall	~

Figure 30 Auction Results

The Auction results list is displayed with the following information:

Column	Description



Column	Description
Allocation Border	Allocation Border on which capacity was offered
Product identification	Identification
Product Name	Name of the product
Offered Capacity (MW)	Offered Capacity (is expressed in MW).
Requested capacity	Requested Capacity (is expressed in MW). Sum of the bids
(MW)	(total demand)
Allocated capacity (MW)	Allocated capacity (is expressed in MW). Total allocated
	capacity for all participants.
Auction price	Marginal price (is expressed in EUR/MWh):
(EUR/MWh)	Equals to zero if demand is lowest than the offered capacity.
	Otherwise equals to the price of the last awarded bid.

4.2.1 Reduction (Maintenance) Periods

► Maintenance Periods tab displays the list of the reduction periods of the selected auction.

	Start	Stop		ffered capacity			Comment
02-06-2011	08:00	03-06-2011 20:00	0.0		0.0	0.0	
09-06-2011	08:00	09-06-2011 20:00	0.0		0.0	0.0	

Figure 31 Reduction Periods

The Reduction Periods list is displayed with the following information:

Column	Description
Start	Start date and time of the reduction period
Stop	Stop date and time of the reduction period
Offered capacity (MW)	Reduced Offered Capacity over the given reduction period (is expressed in MW).



Column	Description
Released capacity (MW)	Equals to zero if no resale was performed. Equals to zero if the selected auction is not a monthly auction. Sum of capacity resold from yearly capacity rights to the selected monthly auction
ATC (MW)	Declared reduced ATC over the given maintenance period (is expressed in MW).
Comment	Comment concerning the related maintenance period

4.2.2 Comments

A comment can be added by the system operator and viewed by the participant

Auction identification Auction parameters	Bidding parameters Gate	s Products	Auction results	Comments	
				V	

Figure 32 Comments



4.3 BID MANAGEMENT

E-terra*Market ENTSO-E Capacity Auction* provides the participant to display all bids whose bidder party corresponds to the party represented by the connected user.

The submission of bids to the ECAT system by Market Participants can be done in two ways:

- Entering the bids through the web interface on the "New/Edit Bids" screen.
- Uploading a Bid document compliant with the ECAN specification, version 4r0. In this case an acknowledgment is sent back to the Capacity Trader.

4.3.1 Bid states

The life-cycle of a bid is controlled by a set of states as described in the UML activity diagram below:



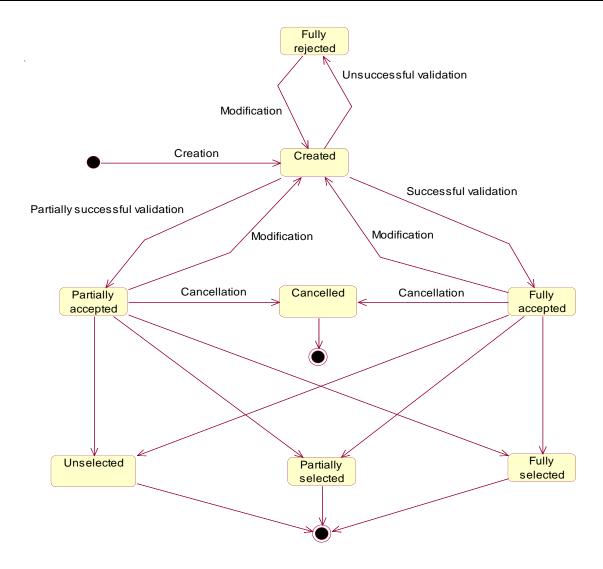


Figure 33: Bid state diagram

The bid states are described below:

State name	Description
Created	This is the initial state of a bid.
	This is a temporary state; this state is valid only during bid submission. At the end of the submission, bids are validated automatically by the Bid upload process, and they get into 'Full accepted', 'Partially accepted' or 'Rejected' state.
Fully accepted	A bid which has passed all the validation checks without any



<u> </u>	e-terramarket EN130-E Capacity Auction 101 3AO
Partially accepted	error: all time intervals (bid blocks) have been fully accepted. If a new version of this bid is submitted (modification), then the modified bid must pass the validation checks again, so the bid must get into 'Created state' again. If the bid is cancelled, then the bid get into 'Cancelled' state. A bid which has passed the validation checks with some errors on specific bid blocks: some bid blocks have been accepted whereas some bid blocks have been rejected;
	If a new version of this bid is submitted, then the modified bid must pass the validation checks again, so the bid must get into 'Created state' again. If the bid is cancelled, then the bid get into 'Cancelled' state.
Fully rejected	If a bid is submitted for the first time and if this bid is fully rejected, then such a bid will never be created in the system. If a new version of a valid Bid (fully accepted or partially accepted) is submitted, and if this new version is fully rejected by the validation checks, then this Bid shall move in 'Fully rejected' state. Such a bid can be resubmitted in a new version and pass the validation checks again, in this case the bid must get into 'Created state' again.
Cancelled	Fully accepted bids or partially accepted bids can be cancelled during the 'Bid submission' gate of the auction. This is a final state.
Fully selected	During the allocation of capacity (clearing phase), if all the bid blocks are fully selected by the allocation algorithm (all the requested capacity is fully selected), then the bid moves into a 'Fully selected' state. This is a final state.
Partially selected	During the allocation of capacity, if only a part (but not all) of the requested capacity is selected by the allocation algorithm (not all the requested capacity is selected), then the bid moves into a 'Partially selected' state. This is a final state.
Unselected	During the allocation of capacity, if for all the bid blocks no quantity is selected then the bid moves into an 'Unselected' state. This is a final state.

4.3.2 Bid Submission checks

In order to be integrated by the eCAT system, bids must abide by the following rules:

• Bids must be received before closure of the 'Bid submission' gate.



- Participants must own an entitlement for the directed border and for the horizon of the auction.
- A Bid document should contain all the Bids on one single auction.
- For a given corridor on an auction, participants cannot bid for more than the offered capacity.
- For a given auction, participants cannot bid for more than the maximum participant rate which is a percentage of the offered capacity whose default value is defined in the bidding parameters of the auction and thus declared in the auction specification
- The number of Bids for each corridor of a defined auction must be lower than the Maximum number of Bids declared in the auction specification.
- Bid price must be a multiple of the Bid Price Increment if any was defined in the auction specification
- Bid quantity must be a multiple of the Bid Quantity Increment if any was defined in the auction specification
- The Bid currency must be Euro.
- The unit of measurement for Bid price must be MWH
- Credit limit must be higher than total bid price, when Credit Limit checking parameter is enabled for the given auction (*)

During the **Pre-Bidding** gate, capacity traders may submit bids (**pre-bids**) but some checks will not be performed until the bidding gate opens:

- Sum of bid quantities are not checked against Offered capacity as ATC may still change during the pre-bidding phase
- Financial guarantees are not checked (*)

When the Bid Submission gate opens, above checks are performed on pre-bids along with all other checks already performed when they were submitted. Prebids will be rejected if they fail those validations.

(*) See next section on credit limit checking

4.3.3 Credit Limit checking

"Bank guarantees" – Registered Participant can provide JAO with a collateral in form of the bank guarantee.. Bank Guarantees have to be manually registered in the Auction system by JAO.

"Deposits" - The capacity auction system gets periodic reporting from the Bank about the balance account (BA) of Trader's business account.

"Potential Liabilities" of a trader are determined as the sum of values of bids (based on the bid price) already submitted:



- On monthly auctions whose clearing gate is not opened yet
- On yearly auctions on yearly auctions whose clearing gate is not opened yet
 - o in this case liabilities may be set as 2/12 of the values of bids (based on the Bid price) already submitted. This happens only when there is no possibility to invoice potential capacities in advance (otherwise 1/12 is used).

"Actual Liabilities" of a trader are determined as the sum of values of bids fully or partially selected (based on the Auction price) already submitted:

- On monthly auctions whose Auction evaluation gate is closed
- On yearly auctions on yearly auctions whose Auction evaluation gate is closed
 - o in this case liabilities may be set as 2/12 of the values of bids (based on the Auction price) already submitted. This happens only when there is no possibility to invoice potential capacities in advance (otherwise 1/12 is used).

"Credit Limit" is available amount of money that can be used by the trader for future bidding. Credit Limit is calculated as:

```
Credit Limit = Bank Guarantees + Deposits – Actual Liabilities
```

Some auctions may allow conditional acceptance of bids even when Credit Limit is not sufficient (liabilities of newly submitted bids are higher than Credit Limit). In such cases a warning with missing amount of money is issued in the acknowledgement file upon receipt of those new bids. The trader has an option to update value of bids, increase Deposits on bank account or increase Bank guarantees. If no action is done and Credit Limit is still not sufficient at the end of Bidding period (before the clearing is run) bids are rejected one by one starting with the one having the lowest price until Credit Limit is sufficient.

4.3.4 New Bid Creation through UI

When bids are directly entered through the web page, the system carries out all necessary data validation.

Through the auction screen, participants can submit new bids for a selected auction. To do this, in <u>Auction screen</u>, the User has to select an auction in Auction list and then click on <u>'New/Edit Bids' button</u> in <u>column Action</u>.



Users can also create new bids through submenu 'New/Edit bids' in Bid menu.



Figure 34 New/Edit Bids submenu

The "New/Edit Bids" screen displays all the bids for a given auction on the same screen, as a matrix.

In this way, the User can submit several Bids to a given auction at the same time and in a single step.

The presentation differs according to the horizon of the auction:

- Daily auctions: bids are displayed in columns and products are displayed in rows
- Long-Term auctions: bids are displayed in rows and products are displayed in columns.

					eCAT SYSTEM	02-09-2
		right Secondary mark	et Programming au	zations Settlement Bulletin Board Options	CATOTOTEM	ALS
Edit/View Bid	IS					
edit Limit:						
Deposits: 158 399.00 EUR	Bank Guarantees:	0.00 EUR	Potential liabilities (Tot Potential liabilities (Filt	.00 EUR Credit Limit: 79 199.00 EUR		
ction selection						
Corridor	Horizon	Year Month		Auction Identification		
AT - CZ 🔹	Monthly	▼ 2016 ▼ Octobe	r 🔻	CEEXD-M-BASE161001-01		
List						
paste from Excel press CTI	RL-V	► Reset to current b	id values	Password Save	Clear all bids	
Bid Identification	BASE		Action			
	Quantity (MW)	Price (EUR/MWH)				
BID00001-AT-CZ	V	V	► Clear bid			
BID00002-AT-CZ	v	v	Clear bid			
BID00003-AT-CZ	v	v	Clear bid			
BID00004-AT-CZ	v	v	Clear bid			
BID00005-AT-CZ	v	v	► Clear bid			
BID00006-AT-CZ	v	v	► Clear bid			
BID00007-AT-CZ	v	V	► Clear bid			
BID00008-AT-CZ	v	V	Clear bid			
BID00009-AT-CZ	v	V	► Clear bid			
BID00010-AT-CZ	v	V	Clear bid			
BID00011-AT-CZ	V	V	Clear bid			
BID00011-A1-CZ						

Figure 35 Bid Creation on a CEE (AT-CZ) LT Auction



JAC	dit/View Bid		id Capacity rig	ght Secondary	r market Progra	amming author	izations Settler	nent Bulletin	Board Options			eCAT	SYSTE		0-01-2016 (ALST(
redit Limit:															
Deposits: 10 51	4 210.72 EUR	Bank Gu	iarantees: 1 000	0 000.00 EUR		liabilities (Total): liabilities (Filtere		Credit Lin	nit: 2 880 846.92	EUR					
uction selection															
Corridor CH-DE	-	Horizon Daily	•	Day 11.01.2016			Auction Ider CH-DE-D-I	tification	0111-01	•					
d List															
To paste from E	Excel press CT	RL-V	1		Reset to c	urrent bid values		C	Save			Clear	all bids		,
Product name	Offered capacity (MW)	Total bided qty (MW)	BID0000)1-CH-DE	BID0000	2-CH-DE	BID0000	3-CH-DE	BID00004	4-CH-DE	BID0000	5-CH-DE	BID0000	6-CH-DE	
			Quantity (MW)	Price (EUR/MWH)	Quantity (MW)	Price (EUR/MWH)	Quantity (MW)	Price (EUR/MWH)	Quantity (MW)	Price (EUR/MWH)	Quantity (MW)	Price (EUR/MWH)	Quantity (MW)	Price (EUR/MWH)	Quar
00:00-01:00	0	0	V	V	v	V	v	V	v	V	V	V	V	V	
01:00-02:00	0	0	V	V	V	V	V	V	V	V	V	V	V	V	
02:00-03:00	0	0	V	V	V	V	v	V	V	V	V	V	V	V	
03:00-04:00	0	0	V	V	v	V	V	V	v	V	V	V	V	V	
04:00-05:00	0	0	v	V	v	V	v	V	v	V	V	V	V	V	
05:00-06:00	0	0	v	v	v	V	v	V	v	V	v	V	v	V	
			V	V	V	V	V	V	V	V	V	V	V	V	
06:00-07:00	0	0	· · · ·	· · ·	· · ·	·			· · · ·						

Figure 36 Bid Creation on CH-DE Daily Auction

To create a new bid

When the new bid is requested from the auction screen, the auction parameters and the auction ID are automatically displayed.

- The first set of fields available in the screen act as filters to narrow the list of selectable auctions.
 - Select a Corridor
 - Select a Horizon
 - Select a Market Period (Auction delivery period)
 - ✓ For <u>Daily Horizon</u>: select a Day in DD-MM-YYYY format, for example: 23-10-2017
 - ✓ For <u>Monthly Horizon</u>: select a Year (for example: 2017) and a Month (for example: February)
 - ✓ For <u>Yearly Horizon</u>: select a Year (for example: 2017)
 - Choose Auction identification among the drop-down list.

The listed auctions are all auctions defined for the selected horizon, market period and corridor, with a 'Pre-Open' or 'Open' status.

• <u>Credit Limit</u> are summarized in the top section of the screen



- In the <u>Bid list</u> part, the system displays a Bid matrix:
 - ✓ Daily Auctions: N empty Bids are displayed in columns with 1 column for Bid Price and 1 column for Bid Qty where N is the maximum number of Bids. The products sold on the selected auction are displayed in rows. The system displays also the Offered capacity, the total bided quantity per hour, the total Offered capacity over all the hours and the total bided quantity over all the hours.
 - ✓ LT Auctions: N empty Bids are displayed in rows with 1 column for Bid Price and 1 column for Bid Qty where N is the maximum number of Bids. The system displays also the Offered capacity and the total bided quantity.

The participant has to enter Bid quantity and Bid Price for each product sold on the selected auction. Besides, the Participant may enter several Bids at the same time through this Bid Matrix screen.

For daily auction, there will be 24 hourly products to specify. If no bid is to be declared on a given hour, leave a 0 for both quantity and price.

• Once all information are filled in, enter user password and click on the 'Save' button to finish the creation of the new Bids and submit it to the capacity auction system.

The system automatically generates the corresponding ECAN Bid file and internally uploads it into the system.

• A page is displayed allowing submitting participants to follow the current processing (same as for any file upload), and its result.





Figure 37 New Bid: Status of the creation.

That bid submission follow-up page also includes the following button:

• "*New/Edit Bids*": Pressing that button brings up the New/Edit Bids creation screen with the same Horizon, Market Period, Corridor and Auction ID filters as in the previous display..

To view a new bid document:

- Once the process is complete, go to File -> Download
 - Select Bid as document type
 - Enter the start/stop date corresponding to the time the bid was created (registration time checked) or the start/stop date corresponding to the market period of the associated auction (Market period checked).
 - $\circ\,$ The document list displays the bid document submitted to the system.

File	File Auction e Download	Bid Capacity rig	ht Secondary ma	arket Prog	ramming authorizations Set	tlement	Bulletin Board	Optio	ns			- 1	STEM	A
tering criter	ia													
resh														
e	C	Jomain		Status			Horizon							
(14) ocation results proved transfer pacity curtailme pacity rights po- illy programming 'SO status requ	ent wtfolio g authorization rest	AUSTRIA-ITALY-BOF SWITZERLAND-AUS SWITZERLAND-GER ITALY-FRANCE-BOR CWE-AREA FRANCE-SPAIN-BOF DENMARK1-DENMA CEE_DOMAIN HR HU DOMAIN	STRIA-BORDER RMANY-BORDER RDER	A02 - N A03 - N Z01 - N	lessage fully accepted lessage fully rejected lessage contains errors at the tir lessage fully accepted under res lessage contains errors at the tin	erve	ALL (4) Long-Term Daily Intraday Undefined	0. Da	te start 2.08.2016 te stop 1.10.2016 © Registration time © Market period					
aday programn		SI_HR_DOMAIN	2			-		*						
aday programn	ning authorization 👻	SI_HR_DOMAIN	2			-		•						
aday programn : 17 Entities for egistration time	ning authorization 👻 und, displaying 13 entities, Domain	SI_HR_DOMAIN from 1 to 13. Page 1 / Market period start	Market period stop		Identification	_	Document type	_				Action		
aday programn : 17 Entities for egistration time -09-2016 07:53	ning authorization und, displaying 13 entities, Domain CEE_DOMAIN	SI_HR_DOMAIN from 1 to 13. Page 1 / Market period start 01-10-2016 00:00	Market period stop 01-11-2016 00:00	Long-Term	CEEXD-M-BASE161001-01	6	A24	A01	4104431526	0	P01_U1	iii 🖬 🛛	<i>i</i>	
aday programm : 17 Entities for egistration time -09-2016 07:53 -09-2016 07:53	Domain CEE_DOMAIN CEE_DOMAIN	SI_HR_DOMAIN from 1 to 13. Page 1 / Market period start 01-10-2016 00:00 01-10-2016 00:00	Market period stop 01-11-2016 00:00 01-11-2016 00:00	Long-Term Long-Term	CEEXD-M-BASE161001-01 CEEXD-M-BASE161001-01	6 5	A24 A24	A01 A01	4104431526 2372151916	0	P01_U1 P01_U1	iiiiiiiiiiiiiiiiiiiiiiiiiiiiiiiiiiiii		
aday programm : 17 Entities for egistration time -09-2016 07:53 -09-2016 07:53 -09-2016 07:53	Domain CEE_DOMAIN CEE_DOMAIN CEE_DOMAIN	SI_HR_DOMAIN from 1 to 13. Page 1 / Market period start 01-10-2016 00:00 01-10-2016 00:00 01-10-2016 00:00	Market period stop 01-11-2016 00:00 01-11-2016 00:00 01-11-2016 00:00	Long-Term Long-Term Long-Term	CEEXD-M-BASE161001-01 CEEXD-M-BASE161001-01 CEEXD-M-BASE161001-01	6 5 4	A24 A24 A24	A01 A01 A01	4104431526 2372151916 3983738378	0 0 0	P01_U1 P01_U1 P01_U1	in i	2 2 2	
aday programm :17 Entities for egistration time -09-2016 07:53 -09-2016 07:53 -09-2016 07:53 -09-2016 07:53	Aning authorization and displaying 13 entities, Domain CEE_DOMAIN CEE_DOMAIN CEE_DOMAIN CEE_DOMAIN	SI_HR_DOMAIN from 1 to 13. Page 1 / Market period start 01-10-2016 00:00 01-10-2016 00:00 01-10-2016 00:00	Market period stop 01-11-2016 00:00 01-11-2016 00:00 01-11-2016 00:00 01-11-2016 00:00	Long-Term Long-Term Long-Term Long-Term	CEEXD-M-BASE161001-01 CEEXD-M-BASE161001-01 CEEXD-M-BASE161001-01 CEEXD-M-BASE161001-01	6 5 4 3	A24 A24 A24 A24 A24	A01 A01 A01 A01	4104431526 2372151916 3983738378 2009893731	0 0 0 0	P01_U1 P01_U1 P01_U1 P01_U1			
aday programm :17 Entities for :09-2016 07:53 :09-2016 07:53 :09-2016 07:53 :09-2016 07:53 :09-2016 07:53 :09-2016 07:53	Ining authorization Und, displaying 13 entities, Domain CEE_DOMAIN CEE_DOMAIN CEE_DOMAIN CEE_DOMAIN CEE_DOMAIN CEE_DOMAIN CEE_DOMAIN	SL_HR_DOMAIN from 1 to 13. Page 1 // Market period start 01-10-2016 00:00 01-10-2016 00:00 01-10-2016 00:00 01-10-2016 00:00 01-10-2016 00:00	Market period stop 01-11-2016 00:00 01-11-2016 00:00 01-11-2016 00:00 01-11-2016 00:00 01-11-2016 00:00	Long-Term Long-Term Long-Term Long-Term Long-Term	CEEXD-M-BASE161001-01 CEEXD-M-BASE161001-01 CEEXD-M-BASE161001-01 CEEXD-M-BASE161001-01 CEEXD-M-BASE161001-01	6 5 4 3 2	A24 A24 A24 A24 A24 A24 A24	A01 A01 A01 A01 A01 A01	4104431526 2372151916 3983738378 2009893731 65079321	0 0 0 0 0	P01_U1 P01_U1 P01_U1 P01_U1 P01_U1		2 0 2 0 2 0 2 0 2 0 2 0	
aday programm : 17 Entities for -09-2016 07:53 -09-2016 07:53 -09-2016 07:53 -09-2016 07:53 -09-2016 07:53 -09-2016 07:53 -09-2016 07:53	Domain CEE_DOMAIN CEE_DOMAIN CEE_DOMAIN CEE_DOMAIN CEE_DOMAIN CEE_DOMAIN CEE_DOMAIN CEE_DOMAIN	Market period start 01-10-2016 00:00 01-10-2016 00:00 01-10-2016 00:00 01-10-2016 00:00 01-10-2016 00:00 01-10-2016 00:00 01-10-2016 00:00 01-10-2016 00:00 01-10-2016 00:00 01-10-2016 00:00	Market period stop 01-11-2016 00:00 01-11-2016 00:00 01-11-2016 00:00 01-11-2016 00:00 01-11-2016 00:00 01-11-2016 00:00	Long-Term Long-Term Long-Term Long-Term Long-Term	CEEXD-M-BASE161001-01 CEEXD-M-BASE161001-01 CEEXD-M-BASE161001-01 CEEXD-M-BASE161001-01 CEEXD-M-BASE161001-01	6 5 4 3 2 1	A24 A24 A24 A24 A24 A24 A24 A24 A24	A01 A01 A01 A01 A01 A01 A01	4104431526 2372151916 3983738378 2009893731 65079321 2691295468	0 0 0 0 0 0	P01_U1 P01_U1 P01_U1 P01_U1 P01_U1 P01_U1			
aday programm :17 Entitles for :09-2016 07:53 :09-2016 07:53 :09-2016 07:53 :09-2016 07:53 :09-2016 07:53 :09-2016 07:53 :09-2016 07:53 :09-2016 09:00	Domain CEE_DOMAIN CEE_DOMAIN CEE_DOMAIN CEE_DOMAIN CEE_DOMAIN CEE_DOMAIN CEE_DOMAIN CEE_DOMAIN FRANCE-SPAIN-BORDEF	SI_HR_DOMAIN trom 1 to 13. Page 1 / Market period start 01-10-2016 00:00 01-10-2016 00:00 01-10-2016 00:00 01-10-2016 00:00 01-10-2016 00:00 01-10-2016 00:00 01-10-2016 00:00 01-10-2016 00:00 01-10-2016 00:00 01-10-2016 00:00 01-10-2016 00:00 01-10-2016 00:00	Market period stop 01-11-2016 00:00 01-11-2016 00:00 01-11-2016 00:00 01-11-2016 00:00 01-11-2016 00:00 01-11-2016 00:00 01-10-2016 00:00	Long-Term Long-Term Long-Term Long-Term Long-Term Long-Term	CEEXD-M-BASE161001-01 CEEXD-M-BASE161001-01 CEEXD-M-BASE161001-01 CEEXD-M-BASE161001-01 CEEXD-M-BASE161001-01 FR-ES-M-BASE160901-01	6 5 4 3 2 1 2	A24 A24 A24 A24 A24 A24 A24 A24 A24 A24	A01 A01 A01 A01 A01 A01 A01 A02	4104431526 2372151916 3983738378 2009893731 65079321 2691295468 2139504507	0 0 0 0 0 0 0	P01_U1 P01_U1 P01_U1 P01_U1 P01_U1 P01_U1 SYSTEM			
aday programn :17 Entities for :9-2016 07:53 -09-2016 07:53 -09-2016 07:53 -09-2016 07:53 -09-2016 07:53 -09-2016 07:53 -09-2016 07:53 -09-2016 07:53 -09-2016 09:00 -08-2016 09:00	Ining authorization Understand U	Market period start 01-10-2016 00:00 01-10-2016 00:00 01-10-2016 00:00 01-10-2016 00:00 01-10-2016 00:00 01-10-2016 00:00 01-10-2016 00:00 01-10-2016 00:00 01-10-2016 00:00 01-10-2016 00:00 01-10-2016 00:00 01-10-2016 00:00 01-10-2016 00:00 01-09-2016 00:00 01-09-2018 00:00	Market period stop 01-11-2016 00:00 01-11-2016 00:00 01-11-2016 00:00 01-11-2016 00:00 01-11-2016 00:00 01-11-2016 00:00 01-10-2016 00:00	Long-Term Long-Term Long-Term Long-Term Long-Term Long-Term Long-Term	CEEXD-M-BASE	6 5 4 3 2 1 2 4	A24 A24 A24 A24 A24 A24 A24 A24 A24 A24	A01 A01 A01 A01 A01 A01 A01 A02 A01	4104431526 2372151916 3983738378 2009893731 65079321 2691295468 2139504507 2038295655	0 0 0 0 0 0 0 0 0 0	P01_U1 P01_U1 P01_U1 P01_U1 P01_U1 P01_U1 SYSTEM SYSTEM			
aday programn : 17 Entities for -09-2016 07:53 -09-2016 07:53 -09-2016 07:53 -09-2016 07:53 -09-2016 07:53 -09-2016 07:53 -09-2016 07:53 -09-2016 09:50 -08-2016 09:00	Domain CEE_DOMAIN CEE_DOMAIN CEE_DOMAIN CEE_DOMAIN CEE_DOMAIN CEE_DOMAIN CEE_DOMAIN CEE_DOMAIN CEE_DOMAIN FRANCE-SPAIN-BORDEE FRANCE-TALY-BORDER FRANCE-TALY-BORDER	SL_HR_DOMAIN trom 1 to 13. Page 1 / Market period start 01-10-2016 0:000 01-10-2016 0:000 01-10-2016 0:000 01-10-2016 0:000 01-10-2016 0:000 01-10-2016 0:000 01-10-2016 0:000 01-10-2016 0:000 01-10-2016 0:000 01-10-2016 0:000 01-10-2016 0:000 01-09-2016 0:000 01-09-2016 0:000 01-09-2016 0:000 01-09-2016 0:000	Market period stop 01-11-2016 00:00 01-11-2016 00:00 01-11-2016 00:00 01-11-2016 00:00 01-11-2016 00:00 01-10-2016 00:00 01-10-2016 00:00	Long-Term Long-Term Long-Term Long-Term Long-Term Long-Term Long-Term Long-Term	CEEXD-M-BASE	6 5 4 3 2 1 2 4 3	A24 A24 A24 A24 A24 A24 A24 A24 A24 A24	A01 A01 A01 A01 A01 A01 A01 A02 A01 Z01	4104431528 2372151916 3983738378 2009893731 65079321 2691295488 2139504507 203829655 2795114987	0 0 0 0 0 0 0 0 0 0	P01_U1 P01_U1 P01_U1 P01_U1 P01_U1 P01_U1 SYSTEM SYSTEM P01_U1			
aday programm : 17 Entitles for -09-2016 07:53 -09-2016 07:53 -09-2016 07:53 -09-2016 07:53 -09-2016 07:53 -09-2016 07:53 -09-2016 09:00 -08-2016 0	Domain CEE_DOMAIN CEE_DOMAIN CEE_DOMAIN CEE_DOMAIN CEE_DOMAIN CEE_DOMAIN CEE_DOMAIN FRANCE-SPAIN-BORDEF FRANCE-ITALY-BORDER FRANCE-ITALY-BORDER FRANCE-ITALY-BORDER	Market period start 01-10-2016 00:00 01-10-2016 00:00 01-10-2016 00:00 01-10-2016 00:00 01-10-2016 00:00 01-10-2016 00:00 01-10-2016 00:00 01-10-2016 00:00 01-10-2016 00:00 01-10-2016 00:00 01-10-2016 00:00 01-10-2016 00:00 01-09-2016 00:00 01-09-2016 00:00 01-09-2016 00:00 01-09-2016 00:00 01-09-2016 00:00 01-09-2016 00:00 01-09-2016 00:00	Market period stop 01-11-2016 00:00 01-11-2016 00:00 01-11-2016 00:00 01-11-2016 00:00 01-11-2016 00:00 01-10-2016 00:00 01-10-2016 00:00 01-10-2016 00:00 01-10-2016 00:00	Long-Term Long-Term Long-Term Long-Term Long-Term Long-Term Long-Term Long-Term Long-Term	CEEXD-M-BASE 161001-01 CEEXD-M-BASE 161001-01 CEEXD-M-BASE 161001-01 CEEXD-M-BASE 161001-01 CEEXD-M-BASE 161001-01 CEEXD-M-BASE 161001-01 FR-IT-M-BASE 160901-01 FR-IT-M-BASE 160901-01 FR-IT-M-BASE 160901-01	6 5 4 3 2 1 2 4	A24 A24 A24 A24 A24 A24 A24 A24 A24 A24	A01 A01 A01 A01 A01 A01 A01 A02 A01 Z01 Z01	4104431526 2372151916 3983738378 2009893731 6507921 2091295468 2139504507 2038295655 2795114887 402675757	0 0 0 0 0 0 0 0 0 0 0 0 0	P01_U1 P01_U1 P01_U1 P01_U1 P01_U1 P01_U1 SYSTEM SYSTEM P01_U1 P01_U1			
t: 17 Entities for egistration time 2-09-2016 07:53 2-09-2016 07:53 2-09-2016 07:53 2-09-2016 07:53 2-09-2016 07:53 2-09-2016 07:53 7-08-2016 09:00 5-08-2016 09:00 5-08-2016 09:00 5-08-2016 09:00	Domain CEE_DOMAIN CEE_DOMAIN CEE_DOMAIN CEE_DOMAIN CEE_DOMAIN CEE_DOMAIN CEE_DOMAIN CEE_DOMAIN CEE_DOMAIN FRANCE-SPAIN-BORDEE FRANCE-TALY-BORDER FRANCE-TALY-BORDER	Market period start 01-10-2016 00:00 01-10-2016 00:00 01-10-2016 00:00 01-10-2016 00:00 01-10-2016 00:00 01-10-2016 00:00 01-10-2016 00:00 01-10-2016 00:00 01-10-2016 00:00 01-10-2016 00:00 01-10-2016 00:00 01-09-2016 00:00 01-09-2016 00:00 01-09-2016 00:00 01-09-2016 00:00	Market period stop 01-11-2016 00:00 01-11-2016 00:00 01-11-2016 00:00 01-11-2016 00:00 01-11-2016 00:00 01-10-2016 00:00 01-10-2016 00:00	Long-Term Long-Term Long-Term Long-Term Long-Term Long-Term Long-Term Long-Term Long-Term Long-Term	CEEXD-M-BASE	6 5 4 3 2 1 2 4 3 2 2 1	A24 A24 A24 A24 A24 A24 A24 A24 A24 A24	A01 A01 A01 A01 A01 A01 A01 A02 A01 Z01	4104431528 2372151916 3983738378 2009893731 65079321 2691295488 2139504507 203829655 2795114987	0 0 0 0 0 0 0 0 0 0	P01_U1 P01_U1 P01_U1 P01_U1 P01_U1 P01_U1 SYSTEM SYSTEM P01_U1			

Figure 38 New Bid: View list Bid document.



- Select your new bid document.
- Click on *open* icon in Action column. The XML will be displayed in a viewer.

			TIME	SERIES BID	DOCUM	ENT						
Do	cument Identificati	ion	Vers	sion		Date	and Time	•	D	ocume	ent T	уре
	CEEXD-M-BASE161001-01		1	L		2016-0	9-02T05:53:00Z			Bid do	cument	
Sender												
TS Id.	Auction Id.	Туре	In Area	Out A	Area	Unit	Currenc	v	Unit Price	Divis	ible	Block Bid
BID00001-AT- CZ	CEEXD-M-BASE161001- 01	EXT	10YCZ-CEPS N	10YAT-AP L	•G	MW	EUR		MWH	YES	5	NO
P	eriod Begin and En							Reso	lution			
	2016-09-30T22:00Z/2016-	10-31T23:	00Z					P	1M			
	Position			Quant	tity				Price	e Amoi	unt	
	1			12.0)					10.0		

Figure 39 New Bid: View new Bid document.

To download a new bid document:

- Select your new bid document.
- Click on save icon in Action column

To see the new bid document acknowledgment:

- Select your new bid document.
- Click on *open* icon in Acknowledgement column. The XML will be displayed in a viewer.

		ACKNOWLEDG	EMENT MESSA	GE			
Message Identification	Date and Time	Receiving Mess Identificatio		Receiving Message Version		ng Payload Iame	
2691295468	2016-09- 02T05:53:00Z	CEEXD-M-BASE1610	CEEXD-M-BASE161001-01 1				
Sende	er	Role	Receiver Rol				
10X1001A100	01A57U	TCA		10YFR-P01C		СТ	
		MESSAGE ACKNOW	LEDGEMENT	STATUS			
Reason Code		Reason Title		Reason Tex	t		
A01		Message Fully Accepted					

Figure 40 New Bid: View acknowledgement of new Bid document.



4.3.5 New Bid creation through File Upload

The procedure to upload a bid file into the capacity auction system is the generic procedure to upload a file into the capacity auction system. It is done from the File Upload screen. The parsing follow-up and the review of acknowledgement can be done with File Download screen. Please refer to preliminary sections to get the detailed instructions on how to upload a file, check the acknowledgement status and review the details of acknowledgement.

For a given auction, all the Bids have to be submitted within the same ECAN Bid document.

If the Trader wants to modify or cancel one or several Bid(s) for this given auction, he will have to submit a new ECAN Bid document with the same document ID and an incremented document version.

4.3.6 Copy/paste from Excel

The system offers the possibility to copy Bids from an Excel sheet and paste them to the "New/Edit Bids" screen.

- To copy/paste Bids from Excel:
 - Enter the "New/Edit Bids" screen (from Auction screen, or "New/Edit Bids" submenu or Bid list screen)
 - Access the screen from "New/Edit Bids" submenu.
 - In the Excel sheet, select the data grid content to be copied.
 - Copy the selected content to the clipboard (Press CTRL-C on the keyboard or make a right click and select Copy in the contextual menu)
 - Go back to the "New/Edit Bids" screen and Press CTRL-V in order to paste the selected content from the clipboard.

Note that the System performs some basic validation checks:

- LT auctions:
 - ✓ Rows number should be equal or less than the maximal number of Bids
 - ✓ Columns number should be exactly 2



- ✓ Quantity and Price must be numbers
- Daily auctions:
 - ✓ Rows number should be equal to the number of hours within the delivery day of the auction (23, 24 or 25)
 - ✓ Columns number should be a multiple of 2
 - ✓ Columns number should be equal or less than the 2*N where N is the maximal number of Bids
 - ✓ Quantity and Price must be numbers.

4.3.7 View bid screen

Through the auction screen, participants can view in the same screen and in readonly mode all the bids that have been submitted to the selected auction.

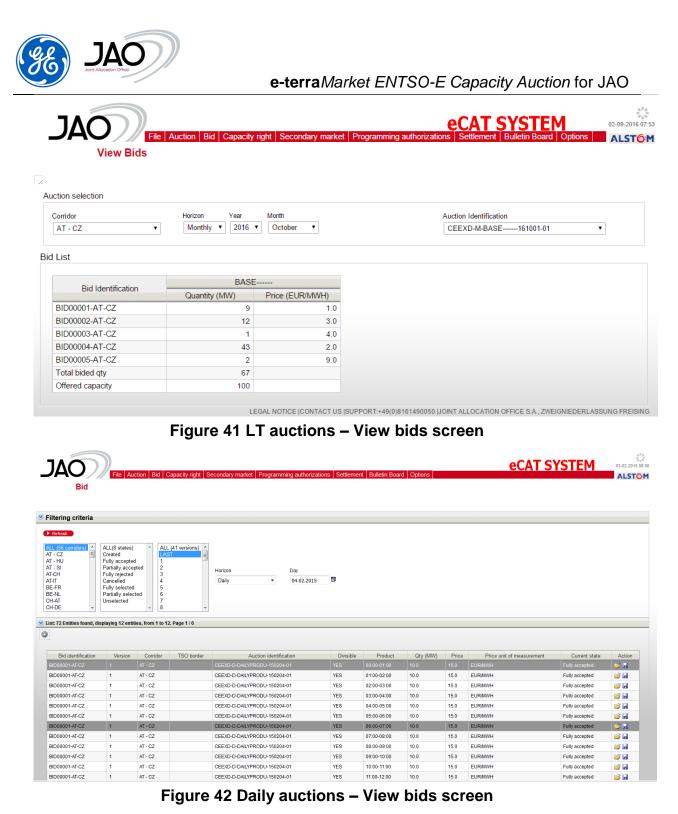
To do this, in <u>Auction screen</u>, the User has to select an auction in Auction list and then click on <u>'View Bids' button</u> in <u>column Action</u>.

The "View Bids" screen displays all the bids for a given auction on the same screen in read-only mode, as a matrix.

The user can also access to the "View Bids" screen through "View Bids" submenu under "Bids" menu.

The presentation differs according to the horizon of the auction:

- Daily auctions: bids are displayed in columns and products are displayed in rows
- Long-Term auctions: bids are displayed in rows and products are displayed in columns.



► To display the Bids in read-only mode for a given auction:

When the "View Bids" screen is accessed from the auction screen, the filtering criteria are automatically filled.



- The first set of fields available in the screen act as filters to narrow the list of selectable auctions.
 - o Select a Corridor
 - Select a Horizon
 - Select a Market Period (Auction delivery period)
 - ✓ For <u>Daily Horizon</u>: select a Day in DD-MM-YYYY format, for example: 23-10-2016
 - ✓ For <u>Monthly Horizon</u>: select a Year (for example: 2016) and a Month (for example: February)
 - ✓ For <u>Yearly Horizon</u>: select a Year (for example: 2016)
 - Choose Auction identification among the drop-down list.

The listed auctions are all auctions defined for the selected horizon, market period and corridor, with a 'Pre-Open' or 'Open' status.

- In the <u>Bid list</u> part, the system displays a Bid matrix:
 - ✓ Daily Auctions: Bids are displayed in columns with 1 column for Bid Price and 1 column for Bid Qty. The products sold on the selected auction are displayed in rows. The system displays also the Offered capacity, the total bided quantity per hour, the total Offered capacity over all the hours and the total bided quantity over all the hours.
 - ✓ LT Auctions: Bids are displayed in rows with 1 column for Bid Price and 1 column for Bid Qty. The system displays also the Offered capacity and the total bided quantity.

4.3.8 Bid List

With the Bid display, participants have access to all bids they have submitted.

To display a bid list, select the Bids submenu in Bid menu, enter filtering criteria and press the refresh button.

								eCAT	SYSTEM	
Bid	le Auction Bid Capacity rig	ight Secondary ma	arket Programming authorizations	Settlement Bu	etin Board Options					
Refresh										
AT-IT Cance BE-FR Fullys BE-NL Partial CH-AT Unsel	elected 5 by selected 6 rected 7 8	Monthly •	Year Month 2016 V October V							
CH-DE List: 9 Entities found, displayin	g sentaes, nom no strage f/f									
List: 9 Entities found, displayir	Version Corridor	TSO border	Auction identification	Divisible	Product	Qty (MW)	Price	Price unit of measurement	Current state	
List: 9 Entities found, displayin			Auction identification CEEXD-M-BASE161001-01	Divisible YES	Product Every day 00.00-24.00	Qty (MW) 9.0	Price	Price unit of measurement EUR/MWH	Current state Fully accepted	
List: 9 Entitles found, displayin	Version Corridor						_			6
Bid identification	Version Corridor 9 AT - CZ		CEEXD-M-BASE161001-01	YES	Every day 00:00-24:00	9.0	1.0	EURMWH	Fully accepted	
Bid identification BiD00001-AT-CZ BiD00001-AT-HU	Version Corridor 9 AT - CZ 9 AT - HU		CEEXD-M-BASE161001-01 CEEXD-M-BASE161001-01	YES YES	Every day 00:00-24:00 Every day 00:00-24:00	9.0 30.0	1.0 2.0	EURMWH EURMWH	Fully accepted Fully accepted	
Bid identification Bid identification BiD00001-AT-CZ BiD00001-AT-HU BiD00001-CZ-DE(50Hz)	Version Corridor 9 AT - C2 9 AT - HU 9 C2 - DE(50Hz)		CEEXD-M-BASE161001-01 CEEXD-M-BASE161001-01 CEEXD-M-BASE161001-01	YES YES YES	Every day 00:00-24:00 Every day 00:00-24:00 Every day 00:00-24:00	9.0 30.0 10.0	1.0 2.0 1.0	EURMWH EURMWH EURMWH	Fully accepted Fully accepted Fully accepted	
Bid identification BiD0001-AT-CZ BiD0001-AT-HU BiD0001-AT-HU BiD0001-C2-DE(50Hz)-BiD0001-DE(50Hz)-CZ	Version Corridor 9 AT - GZ 9 AT - HU 9 C2 - DE(50Hz) 9 DE(50Hz) - CZ		CEEXD-M-BASE161001-01 CEEXD-M-BASE161001-01 CEEXD-M-BASE161001-01 CEEXD-M-BASE161001-01	YES YES YES YES	Every day 00:00-24:00 Every day 00:00-24:00 Every day 00:00-24:00 Every day 00:00-24:00	9.0 30.0 10.0 10.0	1.0 2.0 1.0 1.0	EUR/WWH EUR/WWH EUR/WWH	Fully accepted Fully accepted Fully accepted Fully accepted	
Bid identification BiD0001-AT-C2 BiD0001-AT-C2 BiD00001-AT-HU BiD00001-C2-DE(S0H2) BiD00001-C5E(S0H2) BiD0001-C5E(S0H2) BiD0001-C5E(S0H2)-C2 BiD00002-AT-C2	Version Conidor 9 AT - CZ 9 AT - HU 9 C2 - DE(50H2) 9 DE(50H2) - CZ 9 AT - CZ		CEEXD-M-BASE	YES YES YES YES YES	Every day 00:00-24:00 Every day 00:00-24:00 Every day 00:00-24:00 Every day 00:00-24:00 Every day 00:00-24:00	9.0 30.0 10.0 10.0 12.0	1.0 2.0 1.0 1.0 3.0	EURAWH EURAWH EURAWH EURAWH EURAWH	Fully accepted Fully accepted Fully accepted Fully accepted Fully accepted Fully accepted	
List: 9 Entities found, displaying Bid identification BID00001-AT-C2 BID00001-AT-C2 BID00001-C2-DE(50Hz)-C2 BID00001-C2-DE(50Hz)-C2 BID00002-DE(50Hz)-C2	Version Corridor 9 AT - CZ 9 AT - HU 9 C2 - DE(50Hz) 9 DE(50Hz) - CZ 9 AT - CZ 9 DE(50Hz) - CZ 9 DE(50Hz) - CZ		CEEXD-M-BASE	YES YES YES YES YES YES	Every day 00 00-24.00 Every day 00 00-24.00 Every day 00.00-24.00 Every day 00:00-24.00 Every day 00:00-24.00 Every day 00:00-24.00	9.0 30.0 10.0 12.0 1.0	1.0 2.0 1.0 1.0 3.0 1.0	EURAMWH EURAMWH EURAMWH EURAMWH EURAMWH	Fully accepted Fully accepted Fully accepted Fully accepted Fully accepted Fully accepted Fully accepted	

Figure 43 Bid list display

The current state of Credit Limit is always displayed on top of the screen.

After displaying the Bid Management view, the displayed bids can be filtered using a set of Filter properties.

- ► To filter the bids to be displayed:
 - In Filtering criteria select
 - **Corridor** (Multiple selections are allowed)
 - Bid state (Created, Fully accepted, Partially accepted, Fully rejected, Cancelled, Fully selected, Partially selected, Unselected) (Multiple selections are allowed)
 - Version (Multiple selections are allowed)
 - Horizon (Multiple selections are not allowed)
 - Click on *Refresh* button

A row in the list represents one bid.

The result of the bid filtering is displayed in the table with the following information:

Column	Description
--------	-------------



Column	Description
Identification	The identification assigned by the sender that uniquely identifies the bid.
Version ¹	Version of the bid. All the versions of a bid can be displayed, but only the latest version of a bid is taken into account in the process of auction clearing
Corridor	The name of the oriented border corridor for which the auction is defined.
TSO Border	TSO Border
Auction identification	Unique identification of the auction to which the bid is addressed
Divisible	An indication whether or not each element of the bid may be partially accepted or not. A yes indicates it can be partially accepted.
	By default, this parameter is set to Yes.
Product	Product associated to a selected auction and one bid block
Qty (MW)	Bid Quantity
Price (EUR/MWh)	Bid Price
Price measure unit	Price measure unit (EUR/MWH)
Current state	Current state of the selected bid
Action	Open: Edit the selected Bid document in a XML viewer.
	The XML Bid document corresponds to the version of the document for the selected Bid identification.
	Save : Download the selected document in its original format in a local directory

Users can select a bid in the list. The screen provides <u>detailed information</u> about the selected bid if any.

► To see the details of a bid:

¹ **N.B.**: A new version of a bid is created if the operator performs a modification of an existing bid. A new row appears in the Bid table if the filtering criteria specify the selection of all versions of bids.



- Select the bid
- The detail part is automatically updated

The various tabs displayed are described below.

4.3.8.1 Bid identification

► In this tab, all the identification information of the bid selected is displayed (all the fields are read-only).

- In <u>Bid identification</u> part
 - Bid identification
 - \circ Corridor
 - Market Period with the start/stop date
 - Auction identification to which the bid is addressed
- In <u>Version</u> part
 - The **version** of the selected bid
 - o If it is the last version
 - The creation time
 - The creation user
- In <u>Bid states</u> there is the **history of all the status** of the bid with the state creation date and the state creation user. The last row in the list corresponds to the current state of the bid.
- In <u>Parties</u>
 - o Bidder name : name of the submitter
 - Subject party : name of the Capacity Trader

E.	Jort Albertion Office

Bid identification	Bid blocks	Bid parameters	
Bid identification			Version
	AT - CZ	Z 0 / 01-11-2016 00:00	Version : 9 Last Version : YES Creation time : 02-09-2016 07:53
Auction identificati	on : CEEXD-M-BASE	161001-01	Creation user : P01_U1
Auction identificati Bid states	on : CEEXD-M-BASE		Creation user : P01_U1 Parties
	on : CEEXD-M-BASE Creation time		Parties
Bid states			_

Figure 44 Bid identification

4.3.8.2 Bid blocks

► In this tab, all the bid details are displayed: quantity, price... for each product (All the fields are read-only).

Bid identification	Bid bloc	cks Bid paran	neters		
Product identi	fication	Product nam	е	Bid Quantity (MW)	Bid Price (EUR/MWH)
BASE		Every day 00:00-24:00)	9.0	1.0

Figure 45 Bid Blocks

The bid details list displays the following information:

Column	Description
Product identification	Identification of the product to which the bid is addressed
Product name	Name of the product
Offered capacity	Offered capacity linked to the product. Is expressed in MW
Bid quantity	Bid quantity (is expressed in MW)



Column	Description
Bid price	Bid price (is expressed in EUR/MWh)
Awarded quantity	Awarded quantity (Is expressed in MW). Visible only when auction results have been published
Awarded price	Awarded price (Is expressed in EUR/MWh). Visible only when auction results have been published

4.3.8.3 Bid Parameters

▶ In this tab, all the bid parameter information are displayed (all the fields are read-only).

Bid identification	Bid bloo	cks	Bid parameters	
Bids and blocks		Bid pric	e	
TSO border :				
Divisible :	1	Curren	icy :	EUR
BlockBid :		Price u	init of measurement	:MWH
Linked bids identification	on :			

Figure 46 Bid Parameters

4.3.9 Bid Modification

There are 3 ways to modify bids:

• By submitting of a new version of the original Bid document with an update for the Bid being modified.

Submit the same bid document after having updated it with the relevant bid quantity and price and increased the document version by 1 including all bids already contained in the old version of the document.

- By modification through the UI.
 - To modify a bid through the UI from Auction menu:
 - Select in List the auction associated to the bid to be modified
 - In column Action, click on New/Edit Bids button.
 - An Edit Bid screen is displayed with all the Bid information preset.



- Change Bid quantity and/or Bid price
- Note that if you click the *Reset to current bid values* button, then all your changes are cancelled and the bid matrix is restored with the values of Bids currently saved in the database
- Once all information are filled in, enter user password and click on the 'Save' button to finish the creation of the new Bids and submit it to the capacity auction system.
- A new Bid XML file is generated.

Or

To modify a bid through the UI from Bid tab -> New/edit Bid:

- An Edit Bid screen is displayed with all the Bid information preset.
- o Change Bid quantity and/or Bid price
- Note that if you click the *Reset to current bid values* button, then all your changes are cancelled and the bid matrix is restored with the values of Bids currently saved in the database
- Once all information are filled in, enter user password and click on the 'Save' button to finish the creation of the new Bids and submit it to the capacity auction system.

		a me no gon	Siulou.		
Edit/View Bids		ry market Programming authorizations Settleme	nt Builetin Board Options	eCAT SYSTEM	02-09-2016 07:5:
Credit Limit: Deposits: 158 399.00 EUR	Bank Guarantees: 0.00 EUR	Potential liabilities (Total): 0.00 EUR	Credit Limit: 79 199 00 EUR		

• A new Bid XML file is generated.

Deposits: 158	399.00 EUR	Bank	Guarantees: 0.0	00 EUR		liabilities (Total): liabilities (Filterec		C	redit Limit: 79 19	9.00 EUR						
uction selection																
Corridor IT-GR	•	Horizon Daily	Day • 03.09.21)16 📑			Auction Ide IT-GR-D-	ntification DAILYPRODU-1	60903-01	T						
d List																
o paste from	Excel press C	TRL-V		Reset to	current bid values		Password				Sa Sa	/e	•	Clear all bid		
Product name	Offered capacity (MW)	Total bided qty (MW)	BID000	01-IT-GR	BID000	02-IT-GR	BID000	03-IT-GR	BID000	04-IT-GR	BID000	05-IT-GR	BID000	06-IT-GR	BID000) 007-IT-G
			Quantity (MW)	Price (EUR/MWH)	Quantity (MW)	Price (EUR/MWH)	Quantity (MW)	Price (EUR/MWH)	Quantity (MW)	Price (EUR/MWH)	Quantity (MW)	Price (EUR/MWH)	Quantity (MW)	Price (EUR/MWH)	Quantity (MW)	P (EUF
00:00-01:00	100	80	80 V	1 V	v	V	v	V	v	V	v	V	v	V	v	
01:00-02:00	100	80	80 V	1 V	v	V	V	V	V	V	v	V	V	V	V	
02:00-03:00	100	80	80 V	1 V	v	V	v	V	v	V	v	V	v	V	v	
03:00-04:00	100	80	80 V	1 V	v	V	v	V	v	V	v	V	v	V	v	
04:00-05:00	100	80	80 V	1 V	v	V	v	V	v	V	v	V	v	V	v	
5:00-06:00	100	80	80 V	1 V	v	V	V	V	v	V	v	V	v	V	v	
06:00-07:00	100	80	80 V	1 V	v	V	v	V	v	V	v	V	v	V	v	
07:00-08:00	100	80	80 V	1 V	v	V	v	V	v	V	v	V	v	v	v	
08:00-09:00	100	80	80 V	1 V	V	V	V	V	V	V	V	V	V	V	V	



4.3.10 Bid Cancellation

There are 2 ways to cancel bids:

• By submitting a new version of the Bid document not including the Time Series of the Bids to be deleted.

Submit the same bid document after having removed the relevant bid time series and incremented the document version by 1.

• By a cancel Through the UI.

To cancel a bid through the UI:

- Go to Auction menu
- Select in List the auction associated to the bid to be cancelled
 - In column Action, click on New/Edit Bids button.
 - An Edit Bid screen is displayed with all the Bid information preset.
 - Click the *Clear Bid* button linked to the bid you want to cancel. You can also click the *Clear All Bids* button if you want to cancel all the Bids on the selected auction.
 - Note that if you click the *Reset to current bid values* button, then all your changes are cancelled and the bid matrix is restored with the values of Bids currently saved in the database
 - Once all information are filled in, enter user password and click on the 'Save' button to finish the creation of the new Bids and submit it to the capacity auction system.
 - Once the cancellation is confirmed the bid status changes to 'Cancelled' and a new Bid XML file is generated.

Note that you can also access to the Edit Bid screen by clicking on "New/Edit Bids" in the Bid tab.

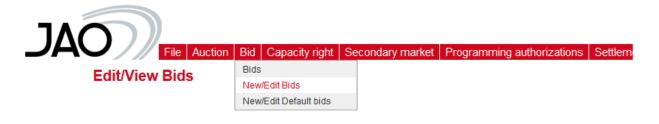


Figure 48: New/Edit Bids menu



IMPORTANT NOTE: For **daily auctions** the New/Edit Bids button lead to actions on one single bid time series corresponding to 24 hours of bids:

Consequently, **to cancel a single hourly Bid** via UI, participants should consider bringing up the Edit screen and put a 0 for quantity and price for the desired hour.

4.3.11 Surrogate bidding

In exceptional cases and when agreed between JAO operator and User, JAO operators may submit, modify or cancel bids on behalf of the User. As a matter of fact, JAO operators have an interface which grants them the ability to manually submit bids, cancel bids and upload bid files.

Note that JAO operators have no interface to manually modify bids as they cannot see the contents of the bids during the bidding gates. Consequently, the way JAO operators actually manually modify a bid on behalf of Capacity traders is through the cancellation of the previous bid and the submission of a new bid with the modified characteristics.

In their request, Participants should communicate detailed bid characteristics to JAO so that JAO operators are able to perform manual bid submission on their behalf. As far as possible, they should consider sending XML bid files to JAO in order to reduce the risk of mistakes. The details of this procedure are available on JAO's website.

Once Participants get back their access to the GUI, they can check the bids have been properly treated by JAO operators in the Bid display.

4.4 Default bids

E-terra*Market ENTSO-E Capacity Auction* provides the participant the possibility to define default bids.

The default bids can be defined:

- For each corridor,
- For each horizon (Intraday, daily, monthly, yearly ...),
- For each auction type (shadow, base, peak ...).

4.4.1 Default Bid submission checks

E-terra*Market ENTSO-E Capacity Auction* provides the participant to display all default bids whose bidder party corresponds to the party represented by the connected user.



The submission of default bids to eCat system by Market Participants can be done through the web interface through the "New/Edit Default bids" screen.

In order to be integrated by the eCat system, bids must abide by the following rules:

- Price is mandatory.
- Quantity is mandatory.
- Quantity and Price must be numbers.
- Positions on all the hourly intervals are required.
- Default bid prices must be a multiple of 0.01Eur.
- Default bid quantities must not have decimals.
- The Default bid currency must be Euro.
- The unit of measurement for Default bid price must be MWH.
- Traders are not allowed to change default Bids while the corresponding auction is currently running. An explicit error message is displayed if a Trader tries to change default Bids while there is a lock on default bids for the given corridor.
- A Trader can participate in a shadow auction only if he holds an entitlement on the corridor for daily auctions.
- Credit limit is checked for shadow auction at default bidding gate closure (warning only), pre-bidding gate closure if it exists (warning only) and bidding gate closure (rejection of bids until CL is satisfied).

4.4.2 Default Bids exceeding OC

When the total bided quantity exceeds OC of the auction, Bids will be created from default Bids according to a priority order:

- ✓ Priority order is implicitly given by the bids price: Bids with the highest price have the highest priority, bids with the lowest price the lowest priority.
- ✓ Bids are created one by one from default Bids by following the priority order and until total bided quantity exceeds OC of the auction
- ✓ Bid quantity of the last bid that exceeds OC is not used so that total bided quantity is not over the OC.
- ✓ Remaining default Bids within the priority order do not lead to creation of Bids.



4.4.3 New default Bid Creation

Users can create new default bids through <u>submenu 'New/Edit Default bids'</u> in Bid menu.

						SYSTE	03-02-2015 13:00
File Auction	Bid Capacity right	Secondary market	Programming authorizations	Settlement	Bulletin Board	Options	ALSTOM
	Bids						
	New/Edit Bids						
	New/Edit Default bids						

Figure 49 New/Edit Default bids submenu

The "New/Edit Default bids" screen displays all the default bids for a given corridor on the same screen, as a matrix.

In this way, the User can submit several Default bids to a given corridor at the same time and in a single step.

JAO /			y right Second	ary market Pr	rogramming auth	orizations Set	tlement Bulleti	AT SY	ons	03-02-2	
Edit/Vi	ew Default Bio	ls									
rridor selection											
Corridor	Auction Typ	pe									
IT-CH	 Intraday n 	narket from Italy	to Switzerland 00:	00->24:00		•					
fault Bid List											
paste from Excel p	oress CTRL-V		Reset to curr	ent default bid value	25		Save	C	Clear all default bi	ds	
Product name	Total bided qty		JLT00001	DEFAU	ULT00002	DEFAU	LT00003	DEFAU	JLT00004	DEFA	٦ULT
	(MW)	Quantity (MW)	Price (EUR/MWH)	Quantity (MW)	Price (EUR/MWH)	Quantity (MW)	Price (EUR/MWH)	Quantity (MW)	Price (EUR/MWH)	Quantity (MW)	
0:00-01:00	30	10 V	2.95 V	20 V	2.65 V	V	V	V	V	V	
1:00-02:00	30	10 V	2.95 V	20 V	2.65 V	V	V	V	V	V	
2:00-03:00*	30	10 V	2.95 V	20 V	2.65 V	V	V	V	V	V	
2:00-03:00**	30	10 V	2.95 V	20 V	2.65 V	V	V	V	V	V	C
3:00-04:00	30	10 V	2.95 V	20 V	2.65 V	V	V	V	V	V	T
4:00-05:00	30	10 V	2.95 V	20 V	2.65 V	V	V	V	V	V	T
5:00-06:00	30	10 V	2.95 V	20 V	2.65 V	V	V	V	V	V	TC
6:00-07:00	30	10 V	2.95 V	20 V	2.65 V	V	V	V	V	V	
7:00-08:00	30	10 V	2.95 V	20 V	2.65 V	V	V	V	V	V	T
8:00-09:00	30	10 V	2.95 V	20 V	2.65 V	V	v		V	V	



- To create a new default bid
 - Select a Corridor
 - Select an Auction type (Intraday, Daily, Shadow, Monthly, Yearly, ...)
 - In the default <u>Bid list</u> part, the system displays a Default Bid matrix:

The participant has to enter a Quantity and a Price for each hour of the day (including the missing hour and the repeated hour). Besides, the Participant may enter several Default Bids at the same time through this Default Bid Matrix screen.

There are 25 hourly products to specify. If no default bid is to be declared on a given hour, leave a 0 for both quantity and price.

- Once all information is filled in, click on the 'Save' button to finish the creation of the new default Bids and submit it to the capacity auction system.
- A page is displayed allowing submitting participants to follow the current processing, and its result.

Corridor	Auction Type
IT-CH 🔻	Intraday market from Italy to Switzerland 00:00->24:00
	Daily market from Italy to Switzerland
Default Bid List	Intraday market from Italy to Switzerland 00:00->24:00 Intraday market from Italy to Switzerland 16:00->24:00
To paste from Excel press CTF	Monthly base market from Italy to Switzerland Monthly off peak market from Italy to Switzerland
	Monthly on peak market from Italy to Switzerland Shadow Daily market from Italy to Switzerland
Product name (M	i Yearly base market from Italy to Switzerland

Figure 51: Auction Type selection on IT-CH

File Auction Bid Capacity right Secondary market Programming authorizations Settlement Bulletin Board Options Edit/View Default Bids									
Bid has been uploaded New/Edit Default Bids	to the system. See below current process statuses.								
Logging time	Message	Severity	User	Corridor					
03-02-2015 13:00:00	New default bid 'DEFAULT00001' has been created	INF	P05_U1	IT-CH					



Figure 52 New Default Bid: Status of the creation.

That default bid submission follow-up page also includes the following button:

• "*New/Edit default Bids*": Pressing that button brings up the New/Edit Default Bids creation screen with the same Corridor filter as in the previous display.

4.4.4 Copy/paste from Excel

The system offers the possibility to copy Default Bids from an Excel sheet and paste them to the "New/Edit Default bids" screen.

- To copy/paste Default bids from Excel:
 - Enter the "New/Edit Default bids" screen (through "New/Edit Default bids" submenu)
 - Select a corridor
 - Select an Auction type
 - In the Excel sheet, select the data grid content to be copied.
 - Copy the selected content to the clipboard (Press CTRL-C on the keyboard or make a right click and select Copy in the contextual menu)
 - Go back to the "New/Edit Default bids" screen and Press CTRL-V in order to paste the selected content from the clipboard.

Note that the System performs some basic validation checks:

- Rows number should be equal to 25
- Columns number should be a multiple of 2
- Columns number should be equal or less than the 2*N where N is the maximal number of Bids
- Quantity and Price must be numbers.

4.4.5 Default Bid Modification

To modify a Default bid through the UI:



- Enter the "New/Edit Default bids" screen (through "New/Edit Default bids" submenu)
- Select a corridor
- Select an Auction type
 - An Edit Default Bid screen is displayed with all the Default Bids that have been previously entered.
 - Change the Quantity and/or the Price
 - Note that if you click the *Reset to current default bid values* button, then all your changes are cancelled and the default bid matrix is restored with the values of Default Bids currently saved in the database
 - Click the Save button.



Corridor selection	
Corridor	Auction Type
IT-CH -	Intraday market from Italy to Switzerland 00:00->24:00

o paste from Excel p	oress CTRL-V		Reset to curre	ent default bid value	25	C	Save	C	Clear all default bio	is	
Product name	Total bided qty (MW)	DEFAULT00001 DEFAULT000		ULT00002	DEFAULT00003		DEFAULT00004		DEFAULTO		
		Quantity (MW)	Price (EUR/MWH)	Quantity (MW)	Price (EUR/MWH)	Quantity (MW)	Price (EUR/MWH)	Quantity (MW)	Price (EUR/MWH)	Quantity (MW)	-
00:00-01:00	30	10 V	2.95 V	20 V	2.65 V	V	V	V	V	V	
01:00-02:00	30	10 V	2.95 V	20 V	2.65 V	V	V	V	V	V	
02:00-03:00*	30	10 V	2.95 V	20 V	2.65 V	V	V	V	V	V	
02:00-03:00**	30	10 V	2.95 V	20 V	2.65 V	V	V	V	V	V	
03:00-04:00	30	10 V	2.95 V	20 V	2.65 V	V	V	V	V	V	
04:00-05:00	30	10 V	2.95 V	20 V	2.65 V	V	V	V	V	V	
05:00-06:00	30	10 V	2.95 V	20 V	2.65 V	V	V	V	V	V	
06:00-07:00	30	10 V	2.95 V	20 V	2.65 V	V	V	V	V	V	
07:00-08:00	30	10 V	2.95 V	20 V	2.65 V	V	V	V	V	V	
08:00-09:00	30	10 V	2.95 V	20 V	2.65 V	V	V	V	V	V	Г

Figure 53 Edit Default Bids

4.4.6 Default Bid Cancellation

To cancel a Default bid through the UI:





- Enter the "New/Edit Default bids" screen (through "New/Edit Default bids" submenu)
- Select a corridor
- Select an Auction type
 - An Edit Default Bid screen is displayed with all the Default Bids that have been previously entered.
 - Click the *Clear Default Bid* button linked to the Default bid you want to cancel. You can also click the *Clear all Default Bids* button if you want to cancel all the Default Bids on the selected corridor.
 - Note that if you click the *Reset to current default bid values* button, then all your changes are cancelled and the default bid matrix is restored with the values of default Bids currently saved in the database
 - Click the Save button.

IMPORTANT NOTE: to cancel a single hourly Default Bid via UI, participants should consider bringing up the Edit screen and put a 0 for quantity and price for the desired hour.

4.4.7 Surrogate Default bidding

In case Participants do not have access to the GUI, they may ask JAO operators to submit, modify or cancel Default bids on their behalf. As a matter of fact, JAO operators have an interface which grants them the ability to manually submit default bids and cancel default bids.

Note that JAO operators have no interface to manually modify Default bids as they cannot see the price and the quantity of the default bids. Consequently, the way JAO operators actually manually modify a Default bid on behalf of Capacity traders is through the cancellation of the previous Default bid and the submission of a new Default bid with the modified characteristics.

In their request, Participants should communicate detailed Default bid characteristics to JAO so that JAO operators are able to perform manual default bid submission on their behalf.

Once Participants get back their access to the GUI, they can check that the Default bids have been properly treated by JAO operators in the Default Bid display.



4.5 SHADOW AUCTIONS

Shadow auctions correspond to fallback for daily implicit (Market Coupling) and explicit auctions.

4.5.1 Business process overview

Business process sequence is summarized as below:

- Traders submit default Bids to eCat by giving default hourly qty/price values for a given oriented border.
- Shadow auctions are visible on JAO website only when Fallback is triggered.
- Shadow auctions can be easily differentiated from other auctions thanks to their auction ID which contain "SHADOW" substring.
- In case of fallback for implicit auctions, TSOs send ATC with auction ID of a shadow auction to eCat.
- ATC is published to JAO website only when Fallback is triggered.
- Shadow auctions are confirmed by TSOs in case of implicit auction, and by JAO in case of explicit auction.
- If the shadow auction is not confirmed, then no capacity is allocated on the shadow auction for the given day.
- In the event of a shadow auction, JAO Operator activates manually the auction. The System automatically imports from the database the set of default Bids at opening of Bid submission gate and run the clearing.
- The shadow auction is cleared by the same Merit order algorithm as for clearing of LT Explicit auctions. Check of credit limit is done at the end of bidding gate.
- In case of NL-NO and DE-D2 border, a ramping constraint has to be taken into account.
- Allocation results of the shadow auction are published to JAO website.
- Allocation results are sent to TSOs, and Traders.
- Programming authorizations are processed by the System and sent to TSOs and Traders in the same way as in the explicit auction process
- Settlement and invoicing is run in same way as in the explicit auction process: shadow auctions are invoiced on M+1.
- When UIOSI of LT Capacity is settled at the marginal price, then the marginal price of the shadow auction is used when a shadow auction is triggered.

4.6 ALLOCATION RESULT




► The 'Auction evaluation' gate begins immediately after the 'Bid submission' gate closure.

► At the opening of 'Auction evaluation' gate, the System launches a clearing to compute the auction results.

The allocated results process is the following:

- <u>Process of auction results</u>: run of the bid selection process and determination of the awarded bids and the marginal price. It is broken into following steps :
 - Bid selection process :
 - Execution of the clearing algorithm
 - Determination of the awarded bids and the auction prices
 - Bid state management: process of the bid selection status
 - o Generation of an event log 'Auction results have been processed'.

The following data flow diagram shows the input data and the output data associated to this bid selection process:



For each product (auction block) that is sold on the auction, the bid selection process allocates the Offered capacity of this product to the market participants by determining following output data:

- Awarded quantity and awarded price for each Bid Block that has been submitted on the given product.
- Auction price
- Total requested capacity: sum of Bid Block quantities
- Total allocated capacity: part of the Offered capacity that has been sold.

The system switches the state of each Bid of the system that has been submitted on the given auction (take into account only the latest version of the Bids) in one of the following states:



Fully selected	During the allocation of capacity, if all the bid blocks (time intervals) are fully selected by the allocation algorithm (all the requested capacity is fully selected), then the bid moves into a 'Fully selected' state. This is a final state.
Partially selected	During the allocation of capacity, if only a part (but not all) of the requested capacity is selected by the allocation algorithm (not all the requested capacity is selected), then the bid moves into a 'Partially selected' state. This is a final state.
Unselected	During the allocation of capacity, if for all the bid blocks no quantity is selected then the bid moves into an 'Unselected' state. This is a final state.

It is possible that some bids are not taken into account by the allocation algorithm due to insufficient Credit Limit – see Credit Limit checking.

- <u>Publication of auction results</u>: results are made available to the participants in the web interface. ECAN Allocation Result documents are generated and made available to the participants in the file download interface. Furthermore auction results are generated and published on ENTSO-E Transparency Platform.
- <u>Allocation result display</u>: display of the allocation results in the user interface. Allocation results correspond to the detailed results of the bid selection process; they provide the awarded quantity and the awarded price for each bid block that has been submitted on the given auction.

4.6.1 Allocation Result Control

Once the auctions results processing is ended, output data can be checked in several ways through the Participant UI:

- ► To check auction results:
- 1) In the <u>Auction display</u>:
 - Go to Auction menu
 - If not selected by default, filter to see the auctions.
 - In the Auction results tab now displayed, check the allocation results.



This tab displays the main auction results for each product which had been put on sale at the selected auction. Each row of the list corresponds to a product.

ction identification A	uction parameters	Bidding parameters	Gates	Products	Allocation C	onstraints	Auction results	Maintenance Periods	Comments
Allocation Border	Product identification	Product Name	Offered Capacity (MW)	Requested Capacity (MW)	Allocated Capacity (MW)	Auction Price (EUR/MWH)	Shadow Prices		
GR-IT	BASE	Every day 00:00-24:00	500.0	1.0	1.0	0.0	Detail		

Figure 54 Auction Screen after monthly auction clearing

- 2) In the Bid List display:
 - Go to Bid -> Bids
 - If not selected by default, filter to see the bids.
 - In the Bid blocks tab, following fields are displayed
 - Awarded quantity
 - Awarded price

d identification Bid bl	ocks Bid parameters				
Product identification	Product name	Bid Quantity (MW)	Bid Price (EUR/MWH)	Awarded Quantity (MW)	Awarded Price (EUR/MWH)
BASE	Every day 00:00-24:00	1.0	1.0	1.0	0.0

Figure 55 Bid Screen after clearing 1

- Bid selection state (Fully selected, Partially selected, Unselected, Cancelled) are displayed:
 - <u>Bid identification tab</u>: all bid states are displayed in the bid state list
 - o Bid list: current state is set to the bid selection state

			eCA	T SYSTEM
Bid	Capacity right Secondary market Programming auth	orizations Settlement Bulletin Board Optic	ons	
Filtering criteria				
▶ Refresh				
ALL (56 corridors) ^ ALL(8 states) ^ ALL AT - CZ Created LAS	(9 versions)			
AT - HU Fully accepted 1 AT - SI Partially accepted 2				
AT-CH Fully rejected 3 AT-IT Cancelled 4	Horizon			
BE-FR Fully selected 5 BE-NL Partially selected 6				
CH-AT Unselected 7 CH-DE V 8				
	•			
List: 1 Entities found, displaying 1 entities, from 1 to	1. Page 1 / 1			
3				
Bid identification Version Corrido	r TSO border Auction identification	Divisible Product	Qty (MW) Price Price unit of measurement	Current state
BID00001-GR-IT 5 GR-IT	GR-IT-M-BASE160901-01	YES Every day 00:00-24:00	1.0 1.0 EUR/MWH	Fully selected
K K K X X X				
Details				
Bid identification Bid blocks Bid param	ieters			
Bid identification	Version			
Bid identification Bid identification : BID00001-GR-IT Corridor : GR-IT	Version 5 Last Version 25			

Figure 56 Bid List Screen after clearing 2

- 3) In the <u>Allocation results display</u>: allocation results of the given auction are visible.
- Go to Allocation results submenu in the Capacity right menu

After displayed the Allocation results Management view, the displayed allocation results can be filtered using a set of Filter properties.

- ► To filter the allocation results displayed:
- In <u>Filtering criteria</u> you can select
 - Corridor
 - o Horizon
 - Select a Market Period (Auction delivery period)
 - ✓ For <u>Daily Horizon</u>: select a Day in DD-MM-YYYY format, for example: 23-10-2017
 - ✓ For <u>Monthly Horizon</u>: select a Year (for example: 2017) and a Month (for example: February)
 - ✓ For <u>Yearly Horizon</u>: select a Year (for example: 2017)
 - Auction identification : Enter the auction identification



• Click on *Refresh* button

The result of the allocation results filtering is displayed.

The presentation differs according to the horizon of the auction:

- ✓ Daily auctions: allocation results are displayed in columns and products are displayed in rows
- Long-Term auctions: allocation results are displayed in rows and products are displayed in columns.

The lower pane is automatically updated with the results of the matching auctions. Long-term auctions:

The list presents the results on a bid by bid basis.

A row in the list represents one Bid and it gives the allocation results for this Bid:

- ✓ Awarded quantity (MW)
- ✓ Clearing price (EUR/MWH)
- ✓ Bid quantity (MW)
- ✓ Bid price (EUR/MWH).

Total awarded quantity (MW) and total bided quantity (MW) are displayed in the first row, just under the headers.

JAO	File Auction B on results	id Capacity righ	ıt Secondary ma	arket Programmi	ecat system 28-12-2018 08:40 Ig authorizations Settlement Bulletin Board Options ALSTOM
Auction selection					
	orizon Year Monthly v 2019 v	Month January	Auction Identif	ication ASE190101-0	2 V Refresh
Allocation results list					
					Contract identification: 3112189K- AT-CZ-ZB02
					Export results to CSV
Bid Identification		BASI	E		
Big identification	Awarded Quantity (MW)	Clearing price (EUR/MWH)	Bid Quantity (MW)	Bid Price (EUR/MWH)	
TOTAL	80	0	80	-	
BID00001-AT-CZ	80	0	80	1.0	

Figure 57 : Long term auctions - Allocation results



Daily auctions:

The 4 first columns of the list represent following information, for each hour of the day:

- ✓ Hourly product (Delivery hour)
- ✓ Total awarded quantity (MW),
- ✓ Clearing price (EUR/MWH)

✓ Offered capacity (MW).		
https://cascgte01-vm. eme.sys /ca/web/pages/welcome.iface	C Q Search	☆ 自 ♣
Projectplace 🏆 Jira 📙 JAO Inté 🗍 DUMP 🗍 CustomerWyse 📙 USY 🦳 IL UAT 🅫 TeamCity 🗌 Repo Te	amcity 🗌 New Tab 🗍 PROD IL 😹 CE	
File Auction Bid Capacity right Secondary market Bulletin Board Options	eCAT SYSTEM Programming authorizations Settlement	03-02-2015 13:00

Auction selection

Corridor Horizon Day Auction Identification AT - CZ Daily 04.02.2015 Image: CEEXD-D-DAILYPRODU-150204-01 Refresh					
AT - CZ 🗸 Daily 🔻 04.02.2015 🖬 CEEXD-D-DAILYPRODU-150204-01 🗸 🕨 Refresh	Corridor	Horizon	Day	Auction Identification	
	AT - CZ	■ Daily	• 04.02.2015	CEEXD-D-DAILYPRODU-150204-01 -	Refresh

Allocation results list

	Total	Clearing	Offered	BID00001-AT-CZ				BID00002-AT-CZ			BID00003-AT-CZ		
Product name	Awarded Qty (MW)	(EUR/MWH)	Capacity (MW)	Bid Quantity (MW)	Bid Price (EUR/MWH)	Awarded Quantity (MW)	Bid Quantity (MW)	Bid Price (EUR/MWH)	Awarded Quantity (MW)	Bid Quantity (MW)	Bid Price (EUR/MWH)	Awa Qua (M	
00:00-01:00	50	0.0	100	10	15.0	10	20	10.0	20	20	5.0	20	
01:00-02:00	50	0.0	100	10	15.0	10	20	10.0	20	20	5.0	20	
02:00-03:00	50	0.0	100	10	15.0	10	20	10.0	20	20	5.0	20	
03:00-04:00	50	0.0	100	10	15.0	10	20	10.0	20	20	5.0	20	
04:00-05:00	50	0.0	100	10	15.0	10	20	10.0	20	20	5.0	20	
05:00-06:00	50	0.0	100	10	15.0	10	20	10.0	20	20	5.0	20	
06:00-07:00	50	0.0	100	10	15.0	10	20	10.0	20	20	5.0	20	
07:00-08:00	50	0.0	100	10	15.0	10	20	10.0	20	20	5.0	20	
08:00-09:00	50	0.0	100	10	15.0	10	20	10.0	20	20	5.0	20	
09:00-10:00	50	0.0	100	10	15.0	10	20	10.0	20	20	5.0	20	
10:00-11:00	50	0.0	100	10	15.0	10	20	10.0	20	20	5.0	20	
11:00-12:00	50	0.0	100	10	15.0	10	20	10.0	20	20	5.0	20	
10.00 10.00	50	0.0	100	10	15.0	10	20	10.0	20	20	5.0	20	

Figure 58: Daily auctions – Allocation results

The list presents the results on a bid by bid basis.

A group of 3 columns in the list represents one Bid and it gives the allocation results for this Bid and for each hour of the day:

✓ Bid quantity (MW)



- ✓ Bid price (EUR/MWH)
- ✓ Awarded quantity (MW).

Total awarded quantity (MW) and average auction price (EUR/MWH) are displayed in the last row, as summary information.

If an auction is cancelled after the result publication, the allocated capacity values are changed to 0 by the eCAT system.

Allocation results can be exported to a convenient CSV file by clicking the *Export* results to CSV button.

4.7 SECONDARY MARKET

4.7.1 Transfer of capacity rights

Any market participant can sell part or all of their awarded capacity rights to another market participant.

The transfer must be declared to the capacity auction system through a **Transfer Notification**. This operation can be done either through the file upload of a Transfer Notification ECAN Rights document v4r0 document or using the New Transfer screen in the GUI.

If the transfer notification passes all business validation checks, then the transfer is recorded in the database, a positive acknowledgement is sent back to the transferor and the rights portfolio of the transferor is updated.

Transfer notifications have to be manually confirmed by the Transferee within 4 hours, but not later than Transfer deadline. If transfer is not approved within 4 hours, then the transfer notification is automatically cancelled by the System. When waiting for the transfer approval, the transfer notification is pending and the transferor can cancel the transfer.

As soon as a transfer notification is confirmed, the rights portfolio of the Beneficiary of the transfer is updated and the System sends to both transferor and transferee a **Notification of approved transfer** in the form of an ECAN Rights document v4r0. These notifications of approved transfer are available for download in the File download screen.

The transfer confirmation is sent by mail as an attachment to the Transferor and the Transferee within 30 minutes after the reception of the transfer notification.



In case of transfer rejection, the system generates only an acknowledgement with a negative status and reason for rejection to the transferor. No message is sent to the transferee.

Note: The financial transaction between participants for transfers of capacity rights is not managed by the capacity auction system.

4.7.1.1 Transfer Notification submission rules

In order to be properly integrated by the system, transfer notifications must follow some rules:

- Transfer notifications including transfers on market day D must be received before closure of the 'LT Transfer' gate, that gate closing every day at a configurable time (depending on the domain) before the sending of LT programming authorizations to TSOs.
- Transferor must be the owner of the capacity to be transferred.
- Transferor and transferee must correspond to registered Capacity traders that are valid over all the transfer period.
- Transferee must hold an entitlement for the directed border (whatever the horizon) on which the transfer takes place.
- For yearly capacity, the length of the transfer should not exceed the period for which the money for yearly capacity has been blocked on the business bank account (i.e. If a Market Participant does a transfer on the 16th of March 2016, then yearly capacity can be transferred only from 18/03/2016 to 30/04/2016). The Market Participant can ask JAO to deactivate this rule, once he paid the months of the period he wants to transfer.
- A Transfer notification document should contain one transfer on one single auction.
- Transfer period can be on one or several days.
- The minimum resolution of the transfer is 1 MW over 1 hour.
- There is no versioning of transfer notifications.
- To cancel a transfer, the transferee should declare a reverse transfer.

4.7.1.2 New Transfer Notification through GUI

Users can declare a new transfer notification through submenu 'New transfer notification' in Secondary market menu

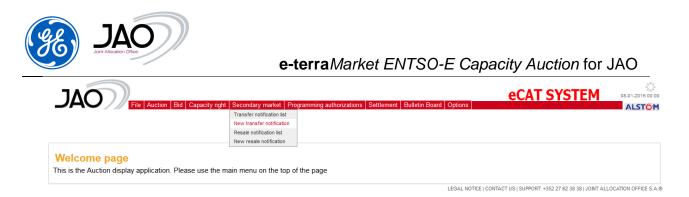


Figure 59 New transfer notification menu option

Note that if participants cannot access to the GUI, they may use the surrogate secondary market mode and contact JAO operators to launch downgraded mode.

► <u>To declare a new transfer notification:</u>

Fill up the following sections and press the Save button when complete

- <u>Transfer Notification General Parameters</u>: corridor, horizon, transfer period start and transfer period end
- Transfer Notification Parameters:
 - Auction identification: the auction where the rights to be transferred were acquired
 - Transferee: the identification of the "transferee" party
 - Days (All days, by default): subset of days within the transfer period on which the transfer should be applied (All days, Working days, Saturday and Sunday, Working days and Saturday, or Sunday)
 - Exclude maintenance periods (disabled by default): by enabling this checkbox, the Transferor declares that he wants to exclude maintenance periods with ATC=0 when processing the transfer.
- In the <u>Transfer Notification schedule</u> part, specify the quantity to be transferred out of the available transferable capacity for each hour of the day. This daily schedule will be applied for all days of the transfer period.
 - As a shortcut to quickly fill up the 24 hours of the daily schedule, users can specify a percentage of the available transferable capacity and press the "Set for whole period" button
 - As another commodity to quickly fill up the schedule, pressing the V button on the right side of a given hour propagates the quantity set for that hour to all following hours.

							on for J
	Canacity right	Secondary market Prog	ramming authorizati	eCAT			08-01-2
New Transfer Notificatio		Secondary market 110	grannining authorizati	ons Oettiement Dt	lifetin Doa		AL:
ansfer Notification General Paremet	ters						
fresh							
		Transfer period start	Transfer period si	top			
dor AT - CZ - Horizon Monthly	· -	12.01.2016	14.01.2016	3			
ansfer notification Parameters	Transfer notificat						
ansfer notification Parameters	Transfer notificat		erable capacity 🕨 Set fo	or whole period			
ansfer notification Parameters		% of available transfe	Available				
				Quantity (MW)			
uction identification (Product Identification)	20.0	% of available transfe	Available Transferable		v		
uction identification (Product Identification) CEEXD-M-BASE)	20.0	% of available transfer	Available Transferable Capacity	Quantity (MW)	v	E	
uction identification (Product Identification) DEEXD-M-BASE) ansferee	20.0	% of available transfer Time Interval 00:00 - 01:00 01:00 - 02:00	Available Transferable Capacity 50.0 50.0	Quantity (MW) 10.0 10.0			
uction identification (Product Identification) DEEXD-M-BASE) ansferee NLPIQ-AG	20.0	% of available transfer Time Interval 00:00 - 01:00 01:00 - 02:00 02:00 - 03:00	Available Transferable Capacity 50.0 50.0 50.0	Quantity (MW) [10.0 [10.	v v		
uction identification (Product Identification) CEEXD-M-BASE160101-03(BASE) ansferee MLPIQ-AG VI JU days	20.0	% of available transfer Time Interval 00:00 - 01:00 01:00 - 02:00	Available Transferable Capacity 50.0 50.0	Quantity (MW) 10.0 10.0	v		
uction identification (Product Identification) CEEXD-M-BASE160101-03(BASE) ansferee MLPIQ-AG VI JU days	20.0	% of available transfer Time Interval 00:00 - 01:00 01:00 - 02:00 02:00 - 03:00	Available Transferable Capacity 50.0 50.0 50.0	Quantity (MW) [10.0 [10.	v v		
uction identification (Product Identification) CEEXD-M-BASE160101-03(BASE) ansferee ALPIQ-AG All days	20.0	% of available transfer Time Interval 00:00 - 01:00 01:00 - 02:00 02:00 - 03:00 03:00 - 04:00	Available Transferable Capacity 50.0 50.0 50.0 50.0	Quantity (MW) 10.0 10.0 10.0 10.0	v v		
lays	20.0	% of available transference Time Interval 00:00 - 01:00 01:00 - 02:00 02:00 - 03:00 03:00 - 04:00 04:00 - 05:00	Available Transferable Capacity 50.0 50.0 50.0 50.0 50.0 50.0	Quantity (MW) 10.0 10.0 10.0 10.0 10.0	v v v v v v v v v v v v v v v v v v v		

Figure 60 New Transfer Notification screen

The submission of the transfer notification to the explicit auction system is immediate as soon as the 'Save' button is pressed.

4.7.1.3 New transfer notification through File Upload

The procedure to upload a transfer notification file into the capacity auction system is the generic procedure to upload a file into the capacity auction system. It is done from the File Upload screen. The parsing follow-up and the review of acknowledgement can be done with either Event log or File Download screen. Please refer to preliminary sections to get the detailed instructions on how to upload a file, check the acknowledgement status and review the details of acknowledgement.

4.7.1.4 Transfer notification control

With the Transfer Notification display, participants have access to all transfer notifications they have submitted or for which they are the transferee.



To display the list of confirmed transfer notifications, select 'Transfer Notification List' submenu in the Secondary market menu, enter filtering criteria and press the refresh button.

Transfer	File Auction Bid	Capacity right	Secondary	market Programm	ing authorizat	ions Settl	eCAT S ement Bulletin Board O	YSTEM bitions	08-01-2016
Filtering criteria									
AT-CZ YA AT-HU Ti AT-SI C	I (4 horizons) , aarly rano-Campocologno agno-Mendrisio onthly	All (3 states) Confirmed Unconfirmed Cancelled	01.01 Transf	er period start .2016 🖬 er period stop .2016 🖬	Transferee All (156 part Rights holder All (156 part Auction identif	ies)	•		
.ist: 2 Entities found, dis	playing 2 entities, fro	m 1 to 2. Page 1 /	1						
Transfer identification	Transferee	Rights holder	Au	ction identification	Corridor	Current s	tate Transfer period start	Transfer period stop	Action
		-		ASE160201-02	AT - CZ	Unconfirm		01-03-2016 00:00	😂 🖬 🗙
TR2988164387	ALPIQ-AG	EDFTRADING	UEEXD-M-E	SASE160201-02					
TR2988164387 TR3594162499	EDISON_TRADE	EDFTRADING		IASE180201-02	AT - CZ	Unconfirm		01-03-2016 00:00	⊯ ×
TR3594162499	EDISON_TRADE				AT - CZ	Unconfirm			
TR3594182499	EDISON_TRADE				AT - CZ Tran	Unconfirm sfer Notifica	ed 01-02-2016 00:00		
TR3594182499	EDISON_TRADE				AT - CZ Tran	Unconfirm sfer Notifica me interval	ed 01-02-2016 00:00		
TR3594162499	EDISON_TRADE				AT - CZ Tran	Unconfirm sfer Notifica me interval 100-01:00	ed 01-02-2016 00:00 tion schedule Quantity (MW)		
TR3594182499	EDISON_TRADE				AT - CZ Tran	Unconfirm sfer Notifica me interval 100-01:00	ed 01-02-2016 00:00 tion schedule Quantity (MW) 7.0		
TR3594182499	EDISON_TRADE				AT - CZ Tran Ti 00 00 00 00 00 00 00 00 00	Unconfirm sfer Notifica me interval 100-01:00 100-02:00 100-02:00 100-03:00 100-03:00 100-04:00	ed 01-02-2016 00:00 tion schedule Quantity (MW) 7.0 7.0 7.0 7.0		
TR3594162499	EDISON_TRADE				AT - CZ Tran	Sfer Notifica me interval 100-01:00 100-02:00 100-03:00 100-04:00 100-05:00	ed 01-02-2016 00:00 tion schedule Quantity (M/W) 70 70 70 70 70 70 70 70 70 70 70 70 70		
TR3594182499	EDISON_TRADE	EDFTRADING			AT - CZ Tran Tr 00 00 00 00 00 00 00 00 00 00 00 00 00	sfer Notifica me interval 100-01:00 100-02:00 100-02:00 100-04:00 100-05:00 100-06:00	ed 01-02-2016 00:00 tion schedule Quantity (MW) 7.0 7.0 7.0 7.0 7.0 7.0 7.0 7.0 7.0 7.0		
TR3594182499	EDISON_TRADE	EDFTRADING			AT - CZ Tran 00 01 02 02 02 02 02 02 02 02 02 02 02 02 02	Sfer Notifica me interval 100-01:00 100-02:00 100-04:00 100-04:00 100-06:00 100-06:00	ed 01-02-2016 00:00 tion schedule Quantity (MW) 7.0 7.0 7.0 7.0 7.0 7.0 7.0 7.0 7.0 7.0		
TR3594182499	EDISON_TRADE	EDFTRADING		3ASE180201-02	AT - CZ	Sfer Notifica me interval 100-01:00 100-02:00 100-02:00 100-04:00 100-06:00 100-06:00 100-06:00	ed 01-02-2016 00:00 tion schedule Quantity (MW) 7.0 7.0 7.0 7.0 7.0 7.0 7.0 7.0 7.0 7.0		
Trasset Notification identif Transfer Notification identif Transfer Period : Transfer identification : Corrido : Market period :	EDISON_TRADE	EDFTRADING	CEEXD-M-E	3ASE180201-02	AT - CZ Tran Ti 00 00 00 00 00 00 00 00 00 00 00 00 00	Unconfirm sfer Notifica me interval 100-01:00 100-02:00 100-02:00 100-04:00 100-05:00 100-06:00 100-07:00 100-06:00 100-06:00 100-06:00 100-06:00 100-06:00	ed 01-02-2016 00:00 tion schedule Quantity (M/W) 70 70 70 70 70 70 70 70 70 70 70 70 70		
Transfer Notification identif Transfer Period : Transfer Period : Tonsfor period : Tonsfor period : Tonsfor entification : Corridor : Market period :	EDISON_TRADE	EDFTRADING	CEEXD-M-E	3ASE180201-02	AT - CZ Tran Tr 00 00 00 00 00 00 00 00 00 00 00 00 00	Unconfirm sfer Notifics me interval 100-01:00 100-02:00 100-04:00 100-04:00 100-04:00 100-04:00 100-06:00 100-0	ed 01-02-2016 00:00 tion schedule Quantity: (MW) 7.0 7.0 7.0 7.0 7.0 7.0 7.0 7.0 7.0 7.0		
Transfer Notification identif Transfer Period : Transfer Period : Transferee : Rights holder : Auction identification :	EDISON_TRADE	EDFTRADING 01-03-2016 00:00 01-03-2016 00:00 01-03-2016 00:00 	CEEXD-M-E	aASE180201-02	AT - CZ Tran 00 00 00 00 00 00 00 00 00 00 00 00 00	Unconfirm sfer Notifics me interval 100-01:00 100-02:00 100-02:00 100-03:00 100-06:00 100-06:00 100-06:00 100-06:00 100-06:00 100-01:00 100-11:00	ed 01-02-2016 00:00 tion schedule Quantity (MW) 70 70 70 70 70 70 70 70 70 70 70 70 70		
Transfer Notification identif Transfer Period : Transfer Period : Transfer Period : Transfer er Rights holder : Auction identification : Capacity identification :	EDISON_TRADE	EDFTRADING 01-03-2016 00:00 01-03-2016 00:00 01-03-2016 00:00 	CEEXD-M-E Horizon : M Product : B	onthly	AT - CZ	Unconfirm sfer Notifica me interval 100-01:00 100-02:00 100-02:00 100-02:00 100-02:00 100-02:00 100-02:00 100-02:00 100-02:00 100-10:00 100-11:00	ed 01-02-2016 00:00 tion schedule Quantity (MVV) 70 70 70 70 70 70 70 70 70 70 70 70 70		
Transfer Notification identifi Transfer Period : Transfer Period : Transfer Period : Transfer identification : Corrido : Market period : Transferee : Rights holder : Auction identification : Capacity identification :	EDISON_TRADE	EDFTRADING 01-03-2016 00:00 01-03-2016 00:00 01-03-2016 00:00 	CEEXD-M-E Horizon : M Product : B	aASE180201-02	AT - CZ Tran Ti 00 00 00 00 00 00 00 00 00 00 00 00 00	Unconfirm sfer Notifica me interval 100-01:00 100-02:00 100-03:00 100-03:00 100-03:00 100-03:00 100-03:00 100-03:00 100-03:00 100-03:00 100-13:00	ed 01-02-2016 00:00 tion schedule Quantity (M/W) 70 70 70 70 70 70 70 70 70 70 70 70 70		
Transfer Notification identif Transfer Period : Transfer Period : Transfer Period : Transfer eidentification : Corridor : Market period : Transferee : Rights holder : Auction identification : Capacity identification : Exclude maintenance perio Transfer Notification state	EDISON_TRADE	EDFTRADING 01-03-2016 00:00 01-03-2016 00:00 01-03-2016 00:00 	CEEXD-M-E Horizon : M Product : B	onthly	AT - CZ Tran Tr 00 00 00 00 00 00 00 00 00 00 00 00 00	Unconfirm sfer Notifics me interval 100-01:00 100-02:00 100-02:00 100-04:00 100-0	ed 01-02-2016 00:00 tion schedule Quantity (MW) 7.0 7.0 7.0 7.0 7.0 7.0 7.0 7.0 7.0 7.0		
Transfer Notification identifi Transfer Period : Transfer Period : Transfer Period : Transfer identification : Corridor : Market period : Transfereice : Ruction identification : Capacity identification : Capacity identification : Exclude maintenance perio Transfer Notification : state State name Creation t	EDISON_TRADE	EDFTRADING 01-03-2016 00:00 01-03-2016 00:00 01-03-2016 00:00 	CEEXD-M-E Horizon : M Product : B	onthly	AT - CZ Tran Tr 00 00 00 00 00 00 00 00 00 00 00 00 00	Unconfirm sfer Notifics me interval 100-01:00 100-02:00 100-02:00 100-04:00 100-06:00 100-0	ed 01-02-2016 00:00 tion schedule Quantity (M/W) 70 70 70 70 70 70 70 70 70 70 70 70 70		

Figure 61 Transfer Notification screen

The filtering criteria include the corridor name, the horizon, the transferee and the rights holder one of them being the connected participant and a period intersecting the searched transfer period.

The list of notifications determined by the filtering includes the major characteristics of the transfer: transferee, rights holder, auction where original



rights were acquired, corridor, transfer status, transfer period and access to the transfer notification file.

The details section provides additional information including the capacity right contract from which rights were ceased and the daily schedule of transfer over the transfer period.

To confirm a transfer notification :

- <u>Select the transfer notification to be confirmed (current status of this</u> <u>transfer should be UNCONFIRMED)</u>
- Click on the "Confirm transfer" icon in the Actions column
- The transfer is confirmed right after the click on the "Confirm transfer" icon.

To cancel a transfer notification :

- <u>Select the transfer notification to be cancelled (current status of this transfer</u> <u>should be UNCONFIRMED)</u>
- <u>Click on the "Cancel transfer" icon in the Actions column</u>
- The transfer is cancelled right after the click on the "Cancel transfer" icon.

4.7.2 Resale of capacity rights

Resale is managed by the capacity auction system as a financial transaction: there is compensation.

The resale must be declared to the capacity auction system through a **Resale Notification**. This operation can be done either through the file upload of a Resale Notification ECAN Rights document v4r0 document or using the New Resale screen in the GUI.

The update of the right portfolio is made as soon as the resale request has been accepted.

In case of resale rejection, the system only generates an acknowledgement with a negative status and reason for rejection.

4.7.2.1 Resale Notification submission rules

In order to be properly integrated by the system, resale notifications must follow some rules:



- Resale notifications must be received during the LT Resale gate of the target auction: this usually takes place after auction creation and before bid submission
- Reseller must be the owner of the capacity to be resold
- Reseller must be a registered Capacity trader
- The source auction product must be the same auction product as the target auction product, i.e. Yearly Base can only be sold to Monthly Base, and Yearly Peak can only be sold to Monthly Peak.
- A Resale notification document should contain one resale from one single auction to one single shorter-term auction
- Released capacity is a constant volume if the shorter-term auction is a monthly auction
- Resale period is the delivery period of the target auction (one month if the target auction is a monthly auction; one day if the target auction is a daily auction)
- Yearly capacity can be resold only to the next monthly auctions, taking into consideration the resale deadline of 5 working days (therefore on the 16th of March 2016 a Market Participant can do a resale to Monthly auctions of April 2016, but he can't do a resale to Monthly auctions of May 2016). The Market Participant can ask JAO to deactivate this rule, once he paid the whole remaining due amount for the yealy capacity.
- The amount of released capacity must be less than the minimum available capacity considering all hours of the resale period
- To modify resale notifications, higher version of those resale notifications with same document identification should be issued
- To cancel a resale, one should declare a higher version of resale notification with an amount of resale equal to 0

4.7.2.2 New Resale Notification through GUI

Users can declare a new resale notification through submenu 'New resale notification' in Secondary market menu







Figure 62 New resale Notification menu option

To declare a new resale notification:

Fill up the following sections and press the Save button when complete

- <u>Resale Notification General Parameters</u>: corridor, source horizon, target horizon, resale period (Year and Month if the target horizon is Monthly)
- <u>Capacity Right identification</u>: the source auction where the rights to be transferred were acquired, the target auction where rights will be released.
- In the <u>Resale Notification schedule</u> part, specify the quantity to be released out of the available releasable capacity for each hour of the resale period.
 - As a shortcut to determine the released capacity, users can specify a percentage of the available releasable capacity and press the "Set for whole period" button

				eCAT SY	STEM	19-01-2019 00:2
File Auction Bid New Resale Notification	Capacity right Seco	ndary market Prog	ramming authorizat	ions Settlement E	ulletin Board O	ptions ALSTON
Resale Notification General Paremeters	S					
Corridor Source horizon Target horizon AT-CH v Yearly v Monthly		ary v				
Capacity right identification	Resale notification Schedul	e				
	0.0	% of available releasab	le capacity 🕨 Set for	vhole period		
	Product id	Product name	Available Releasable Capacity	Quantity (MW)		
	BASE	Every day 00:00-24:00	81.0	10	v	
Source Auction identification (Product Id) AT-CH-Y-BASE) V						
Target Auction identification (Product Id)						
AT-CH-M-BASE190201-01(BASE) V						
	-					
► Save						

Figure 63 New Resale Notification screen



The submission of the resale notification to the explicit auction system is immediate as soon as the 'Save' button is pressed.

4.7.2.3 New resale notification through File Upload

The procedure to upload a resale notification file into the capacity auction system is the generic procedure to upload a file into the capacity auction system. It is done from the File Upload screen. The parsing follow-up and the review of acknowledgement can be done with the File Download screen. Please refer to preliminary sections to get the detailed instructions on how to upload a file, check the acknowledgement status and review the details of acknowledgement.

4.7.2.4 Resale notification control

With the Resale Notification display, participants have access to all resale notifications they have submitted.

To display the list of confirmed resale notifications, select 'Resale Notification List' submenu in the Secondary market menu, enter filtering criteria and press the refresh button.

	e	-terraMarket E	ENTSO-E Cap	acity Auctio	<i>n</i> for JAO
File Auction Resale notifications	Bid Capacity right Seco	ndary market Programmin	eCAT S g authorizations Settlemen	NT Bulletin Board Op	19-01-2019 00:22 tions
Filtering criteria					
All (56 corridors) AT - CZ AT - HU AT - SI AT-CH AT-CH AT-CH AT-CH AT-CH AT-CH AT-CH AT-CH	ification Targe		All (3 states) Confirmed Unconfirmed Cancelled	ALL (7 versions) LAST 1 2 3 4 5 5	Year 2019 v Month February v
List: 1 Entities found, displaying 1 entities, Resale identification Version Corridor RS145508105 1 AT-CH	Source auction identification	Target auction identification AT-CH-M-BASE190201-01	Current state Resale perio		
Construction of the second sec	Al-Un-1-DASE130101-01	Al-Un-m-DASE (50201-01	CONFIRMED 01-02-2019 00	01-03-2019 00:00	
Resale identification Resale blocks Resale notification identification Resale identification Resale identification : RS145508105 Corridor : AT-CH Capacity right identification Contract Contract 3112189T-AT-CH-YL01 Identification : 3112189T-AT-CH-YL01 Source auction id : AT-CH-Y-BASE Source product id : BASE Source product id : PASE Source horizon :	Version Version : 1 Last Version : YES Creation time : 19-01-2019 00:22 Creation user :P11_U1 Target auction Target AT-CH-M-BASE auction id : 192021-01 Target BASE product id : BASE Target Monthly				

Figure 64 Resale Notification screen

The filtering criteria include the corridor name, the horizon of the original auction (yearly or monthly), the horizon of the target auction (monthly) and a period intersecting the searched resale period.

The list of notifications determined by the filtering includes the major characteristics of the resale: source auction where original rights were acquired, target auction where rights are released, corridor, resale status, resale period and access to the resale notification file.

The <u>Resale Identification tab</u> of the details section provides additional information including the capacity right contract from which rights were released, the version of resale notification, a detailed description of the target auction.



	- identification		Version				
Resale notification				1			
Resale identification : RS145508105 Corridor : AT-CH				Last Version : YES Creation time : 19-01-2019 00:22			
Corndor .	AI-UI						
			Creation user :	P11_01			
Concert control of			Transformetic	_			
Capacity right id	entification		Target auctio				
Contract 3112189T-AT-CH-YL01			Target	AT-CH-M-BASE			
				190201-01			
Source auction id : AT-CH-Y-BASE			Target product id :	BASE			
		•	Target				
Source product id : BASE Source horizon : Yearly			horizon :	Monthly			
	01-01-20	19 00:00 /	Resale	01-02-2019 00:00/			
Market period :	01-01-20	20 00:00	period :	01-03-2019 00:00			
Resale notifica	ation state		L				
State	Creation	Creation					
name	time	user					
CONFIRMED	19-01-2019	D44_114					
	00:22	P11_U1					

Figure 65 Resale identification tab in Resale Notification screen

The <u>Resale blocks tab</u> of the details section gives the amount of released quantity from the yearly auction to the monthly auction through the selected resale.



Product identification	Product name	Released quantity (MW)
BASE	Every day 00:00-24:00	10.0

Figure 66 Resale blocks tab in Resale Notification screen

4.8 CAPACITY RIGHT PORTFOLIO MANAGEMENT

The capacity auction system maintains portfolios of capacity rights.

Capacity rights portfolios are created or updated upon

- Publication of allocation results
- Auction cancellation
- Transfer
- Resale
- Capacity curtailment

The details of transactions leading to an update of capacity right portfolios can be checked by participants at any time in the Capacity right list screen.



4.8.1 Review details of capacity right portfolio

Users can review the details of capacity right portfolios through submenu 'Capacity right list' in Capacity right menu



Figure 67 Capacity right list menu option



1000)			Programming authorizations	AT S	YSTEM	19-01-2019 00:22
JAU	File Auction E	Bid Capacity right	Secondary market	Programming authorizations	Settlement	Bulletin Board Op	
Capacity							

Filtering criteri	a								
► Refresh ALL (56 corridors) AT - CZ AT - HU AT - SI AT-CH AT-T BE-FR BE-NL CH-AT CH-DE	Contract type A04	- Yearly 🗸 Ye	ar 2019	v					
List: 1 Entities foun	d, displaying 1 entities, f	rom 1 to 1. Page 1 / 1							
0									
120									
Corridor Contra	Corridor Contract type Contract identification Auction identification Product name Status Has been paid outside the system								
AT-CH Yearly	3112189T-AT-CH			Every day 00:00-24:00	Active	NO			
X X X X	») »)								
Details									
Day 20.01	— pm	P11							
Time Interval	Capacity right (MW)	AU00000029	RS3152076304_v7						
Horizon		Yearly	Yearly						
Capacity Source		AUCTION	RESALE						
Auction ID			AT-CH-M-BASE190101-01						
Product name		Every day 00:00-24:00	Every day 00:00-24:00						
00:00 - 01:00 01:00 - 02:00	90.0	100.0	-10.0						
02:00 - 03:00	90.0	100.0	-10.0	_					
03:00 - 04:00	90.0	100.0	-10.0						
04:00 - 05:00	90.0	100.0	-10.0	_					

Figure 68 Capacity right list screen

The filtering criteria include the corridor name and the contract type.

The list of contracts determined by the filtering includes the major characteristics of the contracts: corridor, contract type, contract identification, auction identification, product name, status and "Has been paid outside the system" flag.

To get the details of the portfolio for a given day of the contract period, users should select that day in the Details section and press the Refresh button.

For each hour of the selected day, users can see a column on the left indicating the current value of capacity rights, and a column on the right for each transaction leading to a change of capacity rights: auction, resale, auction cancellation. Lost Rights appear with a minus sign.





4.9 ITR DESIGNATION

Capacity traders that are not Interconnection Trade Responsible (ITR) on the corridors where they bid must declare the parties that will play the ITR role on both in Area and out Area of those corridors. This is managed by the capacity auction system and generally set up when the capacity traders register to the system.

The ITR designation can also be redefined per auction.

The deadline for such ITR designation change is the gate at the end of which programming authorizations are issued.

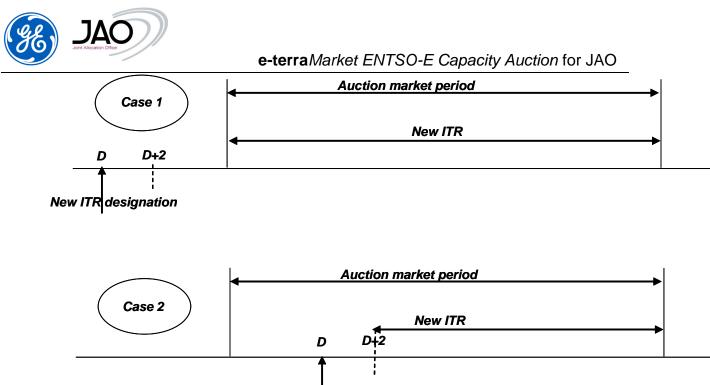
Capacity Traders have an interface in the participant UI to set the ITR designation for a given auction manually in the New ITR Designation screen.

In case they do not have access to the capacity auction participant UI, they may request JAO operators to perform that operation on their behalf through file upload.

Limitation on ITR Designation

A new ITR designation submitted on day D before LT programming authorization gate applies for all the rights acquired on the target LT auction from D+2 up to the end of the rights period.

Please, refer to diagrams below to understand how this limitation applies:



New ITR designation

Figure 69 Applicability of ITR Designation

4.9.1 New ITR Designation through GUI

Users can declare a new ITR designation through submenu 'New ITR Designation' in the Programming Authorizations menu:



Figure 70 New ITR Designation menu option

		e-ter	ra Market ENT	SO-E Capacity Auctic	on for JAO
	File Auction Bid	Capacity right Secondary :	market Programming authori;	eCAT SYSTEM zations Settlement Bulletin Board Opt	31-12-2015 16:27
Siltering criteria					
Corridor AT - CZ	Horizon Monthly	Delivery date start 01.01.2016	Delivery date stop 01.02.2016	Auction identification CEEXD-M-BASE160101-03 V	
ITR Designation Detai	Is				
Default ITR parties	Current ITR parties for this	designation			
ITR for in area EDFTRADING	New ITR for out area ED	IFTRADING IFTRADING			
		VA_TRADING _U_RA DANSKECOM DEITALEV DEITALEV DEITALEV DEITALEV DEITALEV DEITALEV DEITADING VIFENERGYTRADING DUFENERGY COMAY COMAY DEITADING *	LEGAL NOTICE C	ONTACT US SUPPORT: +352 27 62 38 38 JOINT /	ALLOCATION OFFICE S.A.®

Figure 71 New ITR Designation screen

► <u>To declare a new ITR designation:</u>

Fill up the following sections. Press the Save button when complete in order to submit the change of ITR designation.

- <u>Filtering criteria</u>: the purpose of the filtering criteria is to select the auction where ITR designation will be changed.
 - Select Corridor, Horizon, Delivery date start and Delivery date stop (Delivery date start and Delivery date must intersect with the target auction)
 - 2. Press the Refresh button.
 - \circ 3. Select the auction from the Auction Identification combo list.
- <u>Default ITR parties</u>: This is information only and cannot be changed. It tells what is the default ITR if no change is ever done on that auction
- <u>Current ITR parties for this designation</u>: This shows the current ITR designation for the remainder of the auction period. The ITR of the area can be changed here.



4.10 PROGRAMMING AUTHORIZATION MANAGEMENT

LT and day-ahead Programming Authorizations are hourly data related to contracts associated to capacity rights. For a given trader, they correspond to the finalized capacity right portfolio for the target market day.

Programming Authorizations are dealing with a single given market day.

LT Programming Authorizations for a given market day are generated the day before the daily auction of that market day. This gives time to execute the LT nomination process and let TSOs determine the ATC for the daily auctions.

Every day, one file per domain is sent to each ITR party collecting all long-term programming authorizations related to the given domain for which they will play their ITR role and nominate

Every day, one file per domain is sent to each Capacity Trader party collecting all long-term programming authorizations related to this domain for which they will play their ITR role and nominate, and/or one file per domain containing the longterm programming authorizations related to this domain on the capacity right contracts they obtained as traders if they are not ITR.

Every day, one file per domain is sent to each ITR party collecting all daily programming authorizations related to this domain for which they will play their ITR role and nominate

Every day, one file per domain is sent to each Capacity Trader party collecting all daily programming authorizations related to this domain for which they will play their ITR role and nominate, and/or one file per domain containing the daily programming authorizations related to this domain on the capacity right contracts they obtained as traders if they are not ITR.

Details of Programming Authorizations can be seen in the Programming Authorizations screen



Figure 72 Programming Authorizations menu option

JAO	File Auction	Bid Capacity	right Secondary	market Programming a	uthorizations Settleme	CAT SYSTEM ent Bulletin Board Options	08-01-2016 00:0
Programm	ning Auth		,				
iltering criteria							
Refresh							
NLL (62 corridors) 0HZ - CEPS 0HZ - PSE 0HZ-ENERGINET MPRION-SWISSGRID	Contract	type	Day				
NIPE - CEPS IPG - ELES IPG - BLES IPG - MAVIR IPG-SWISSGRID IPG-TERNA	A03 - N	Aonthly	♥ 09.01.2016				
ist: 1 Entities found, displayin	a 1 entities. fro	m 1 to 1. Page 1 / 1					
	Rights	Out Party	In Party Contra type		Auction identification	Capacity type	
Market Day TSO border	Holder						
		EDFTRADING ED			CEEXD-M-BASE 160101-03	Physical Transmission Rights	
09-01-2016 APG -	Holder	EDFTRADING EE	DFTRADING Monthly	311215D1ZB0300112			

Figure 73 Nominations and Programming Authorizations screen

The filtering criteria include the TSO oriented corridor name, the contract type (yearly, monthly, periodic, intraday or daily) and the market day.

The list of contracts determined by the filtering includes the major characteristics of the contracts on which programming authorizations have been determined: market day, TSO border, rights holder, ITR in Area, ITR out Area, contract type, contract identification and auction identification.

Select a contract among the list to get the details of the Programming Authorizations for the selected day on that contract.



Glossary

AAC: Already Allocated Capacity is the total amount of allocated transmission rights, whether they are capacity or exchange programs depending on the allocation method.

ATC: Available Transmission Capacity is the part of NTC that remains available, after each phase of the allocation procedure, for further commercial activity. ATC is given by the following equation: ATC = NTC - AAC.

Bid: A bid represents a request for a given capacity at a given price made by a Capacity Trader and corresponds to a single time series within a Bid document.

Capacity trader: A capacity trader is a party that acquires capacity on the capacity market through the Transmission Capacity allocator. The capacity in question may be acquired on behalf of an Interconnection Trade Responsible or acquired to be sold on the secondary market.

Interconnection Trade Responsible: Is a Balance Responsible Party or depends on one. He is recognized by the Nomination Validator for the nomination of already allocated capacity.

Market balance area: Refer to ENTSO-E Role Model definition

Nomination Validator: They depend on one or more System Operators and have the responsibility of ensuring that all capacity nominated is within the authorized limits and confirming all valid nominations to all involved parties. They inform the Interconnection Trade Responsible of the maximum nominated capacity allowed. Depending upon market rules for a given interconnection the corresponding System operators may appoint one Nomination Validator

NTC (*Net Transfer Capacity*) is defined as NTC = TTC – TRM and corresponds to the maximum exchange between two areas compatible with security standards applicable in both areas and taking into account the technical uncertainties on future network conditions.

Offered Capacity (OC): is a part of or equivalent to the ATC that will be offered by the Transmission Capacity Allocator to the market. Depending on Market Rules, the calculation of the Offered Capacity may include the consideration of firm exchange programs in one direction, to increase the Offered Capacity in the other direction. This is generally known as Netting aimed at maximizing Offered Capacity

Participant: See capacity trader

Party: See capacity trader, System Operator, Transmission Capacity Allocator.



Rule based allocations: These cover the allocation of capacity based on a given algorithm such as first come, first serve or proportional to request. This is a particularity for the allocation of intraday capacity when local market rules do not require an auction allocation.

System Operator: Refer to ENTSO-E Role model definition

Transmission Capacity Allocator (TCA): Manages, on behalf of the System Operators, the allocation of available transmission capacity for an Allocated capacity area. He offers the available transmission capacity to the market allocates the available transmission capacity to individual Capacity Traders and calculates the billing amount of already allocated capacities to the Capacity Traders.

TTC: Total Transfer Capacity **TTC** is the maximum exchange program between two areas compatible with operational security standards applicable at each system if future network conditions, generation and load patterns were perfectly known in advance